Product Specification

for Ni-Cd Battery

Model Number: Ni-Cd F 1.2V 7000mAh HT

Prepared By	Verified By	Approved By

Amendment Records

Revision	Description	Issued Date	Approved By
A0	New release	2019-09-27	Zhangjun



Contents

1. SCOPE

This specification governs the performance of the following Everwin Tech Co., Limited Nickel-Cadmium cylindricalCell and its stack-up batteries.

Model: Ni-Cd F 1.2V 7000mAh HT

The data involving nominal voltage and the approximate weight of stake-up batteries shall be equal to the value of the unit cell multiplied by the number of unit cells in the battery.

Nominal voltage of unit cell = 1.2V

2.RATINGS

Description	Unit	Specification	Conditions	
Nominal Voltag	V	1.2V		
Nominal Capacity	mAh	7000	Standard Charge/discharge	
Minimum Capacity	mAh	7000	Standard Charge/discharge	
Standard Chargo	mA	700 (0.1C)	Ta=0∼45°C	
Standard Charge	hour	16	Ta=0~45 €	
Trickle Charge	mA	0.03 C ~ 0.05 C	Ta=0∼70 ℃	
Standard discharge	mA	1400 (0.2C)	T1= 20±5℃ Humidity: Max85%	
Discharge Cut-off Voltage	V	1.0V		
	°C	-20~30(Within 1 year		
Storage Temperature		-20~40(Within 6 months)	Discharged state	
		-20~50(Within 1 month)	Humidity: Max85%	
		-20~60(Within 1 week)		
Typical Weight	g	197	unit cell	

3. PERFORMANCE

Unless otherwise stated, tests should be done within one month of delivery under the following conditions:

Ambient Temperature: Ta=20±5℃ Relative Humidity: 65±20%

Standard Charge/ Discharge Condition:

Charge: 700mA(0.1C)×16hrs

Discharge: 1400mA(0.2C)to 1.0V/ cell



Test	Unit	Specification	Conditions	Remarks
Capacity	mAh	≥7000	Standard Charge/Discharge	Up to 3 cycles are allowed
Open Circuit Voltage (OCV)	V	≥1.25	Within 1hr after standard charge	
Internal Impedance (Ri)	mΩ	≤9	Upon fully charge(1kHz) (1kHz)	
High Rate Discharge (1C)	min	≥48	Standard Charge,1hr rest before discharge	
Charge Retention	mAh	≥4550	Standard Charge, Storage: 28 days, Standard Discharge	
IEC Cycle Life	Cycel	≤500	IEC61981-1 (2003) 7. 4. 1. 1	
Permanent Charge	Min	T1,T 2≥225	TECC1001 1/0000\7 4 0 0	Coo Toble 1
Endurance Test	Min	T3 , T 4≥150	IEC61981-1 (2003) 7. 4. 2. 3	See Table 1
Leakage		No leakage nor deformation	Fully charged at 200mA for 28days	See Table 2
Vibration Resistance		Change of voltage should be less than 0.02V/cell,change of impedance should be less than 5milliohm/cell	Charge the battery 0.1C 14hrs,then leave for 24hrs,check Battery before/after vibration,Amplitude 1.5mmVibration 3000 CPMAny direction for 60mins.	
Impact Resistance		Change of voltage should be less than 0.02V/cell,change of impedance should be less than 5milliohm/cell	Charge the battery 0.1C 14hrsThen leave for 24hrs,check bat-before/ after dropped,Height 50 cm Wooden board(thickness 30mm) Direction not specified,3 times.	



4. CONFIGURATION, DIMENSIONS AND MARKINGS

Please refer to the attached drawing.

5. EXTERNAL APPEARANCE

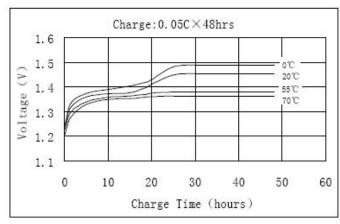
The cell/battery shall be free from cracks, scars, breakage, rust, Discoloration, leakage nor deformation.

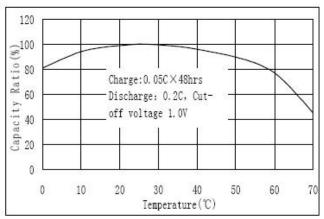
6 CAUTION

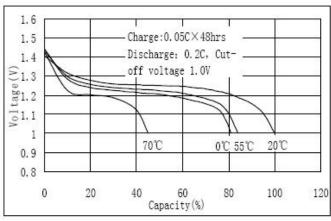
- ◆. Reverse charging is not acceptable
- ◆. Do not burthen current when charging.
- ◆. Do not charge/discharge with more than the specified current.
- ◆.Do not short circuit the cell/ battery. Permanent damage to the cell/ battery may result.
- ◆. Do not incinerate or mutilate the cell/ battery.
- ◆.Do not subject batteries to adverse conditions like: extreme temperature, deep cycling and excessive Overcharge/overdischarge. The life expectancy may be reduced.
- ◆.Store the cell/ battery in a cool dry place. Always discharge the cell/battery before bulk storage or shipment.
- ◆. Cycle(charge and discharge) the battery every 6-9months to maintain cell/battery performance when being stored for an extended period of time.
- ◆.Keep away from children. If swallowed, contact a physician at once.
- ◆.Avoid airtight battery compartments. Ventilation should be provided in the plastic case of batteries, otherwise oxygen and hydrogen gas generated inside can cause explosion when exposed to fire sources such as motors or switches.

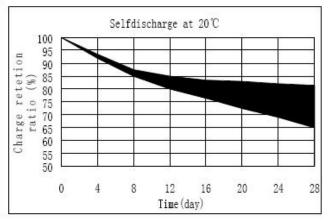


7. Specification

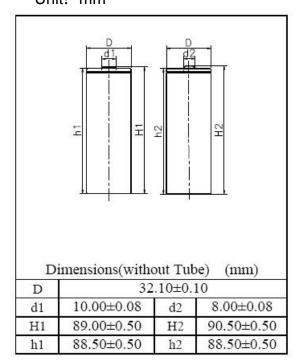








8.Draw Unit: mm



Specification

Nominal Capacity		7000 mAh	
Nominal Voltage		1.2 V	
Charge current		Trickle	350 mA
		Standard	700 mA
Charge time		Trickle	48 Hrs~
		Standard	16 Hrs
Ambient Temperature		Trickle	0°C~70°C
	Charge	Standard	0°C~70°C
	Discharge		-20°C∼70°C
	Storage		-20°C~60°C
Internal Impedance(m Ω) (After Charge)		≤ 9	
Weight		197 g	

NOTICE: Any question you must apprise us in a week, or the standards will be acceptted.