



Ni-MH Technical Handbook

Industrial Batteries for Professionals

CHAPTER	PAGE
Index	3
Company	4 - 5
Marketing service tools	6 – 7
Precautions for Designing Devices with Ni-MH Batteries	8 – 10
Charging	8
Discharging	8
Storage	8
Service life of batteries	9
Design of products which use batteries	9
Prohibited items regarding the battery handling	9
Other precautions	10
Final point to keep in mind	10
Standards section	11
Ni-MH batteries	12 – 17
Overview	13
Construction	13
Applications	13
Structure of Ni-MH batteries	14
The principle of electrochemical reaction involved in Ni-MH batteries	14
Features	15
Five main characteristics	16
Ni-MH technologies	18 – 19
Charge methods for Ni-MH batteries	20 – 21
Charge methods	20
Ni-MH high-temperature series recommended charge for back-up applications	21
Battery selection	21
Ni-MH Line-up	22
Battery index / Individual data sheets	23 - 58
Glossary of Terms for Ni-MH Batteries	59 - 60
Contact	62

ONE OF THE WORLD'S LARGEST BATTERY MANUFACTURERS





Panasonic Industry Europe





Batteries

Automotive





Factory Solutions

Industry

Panasonic Industry Europe

Panasonic Industry Europe GmbH is part of the global Panasonic Group and provides industrial products and services in Europe. As a partner for the industry sector, Panasonic researches, develops, manufactures and supplies technologies that contribute to a better life and a better world. Looking back on over 100 years of engineering knowhow in electronics, Panasonic is the right supplier when it comes to engineering expertise combined with solution competence. The portfolio covers key electronic components such as batteries, devices and modules up to complete solutions and production equipment for manufacturing lines across a broad range of industries.

Panasonic Batteries

Panasonic offers a wide range of power solutions for portable and stationary applications. Our product range includes high reliability batteries such as Lithium-Ion, Lithium-Ion Pin-type, Lithium, Nickel-Metal Hydride, Nickel-Cadmium, Valve-Regulated-Lead-Acid (VRLA), Alkaline, and Zinc-Carbon. With this breadth and depth to the portfolio, we can power your business in virtually all applications.

Panasonic began manufacturing batteries in 1931 and is today the most diversified global battery producer worldwide, with an extensive network of manufacturing companies. The company employees are dedicated to research, development and production of batteries for an energised world.

Our battery production facilities use leading-edge manufacturing processes that meet the toughest quality standards. All our factories are certified to ISO standards – with ISO 9000 and ISO 14000 being the minimum benchmarks. This means each factory has its own quality and environmental management, delivers products that measure up to toughest standards of reliability.

Certifications

'Quality is our Business' – this is what Panasonic stands for. It is the principle for all our batteries and supporting services. This commitment is confirmed by numerous certifications.













Panasonic Industry Europe Office in Hamburg

^{*1} Employees of Panasonic Corporation

^{*2} Refers to the fiscal year ended March 2020 of Panasonic Corporation, based on exchange rate EUR/JPY 121.

YOUR TOOLS TO FIND

At Panasonic Batteries we offer diverse services intended to make the customer's life easier. Find the right pictures and media files in our Mediapool, gain insight into battery technology in our handbooks and white papers and be entertained by watching amazing videos at our YouTube Channel. Finally, our Battery Finder will help you to find the right battery for your application. Test our services!

Mediapool

Download the right battery media files


The Panasonic Industry Mediapool is a complete online library of Panasonic battery images, videos, handbooks, press releases, and white papers, providing you with just the right material for all sorts of projects. The Mediapool is open to all visitors to the Panasonic website, and offers material for both print and web. The image files differ with respect to their resolution (image size) and colour space (CMYK or RGB). The library contains files in six formats: TIF, PNG, JPG, AI, PDF, and MP4. New files appear in the folder 'New files' for three months.

You can assemble as many files as you need and download them directly to your computer. Here's an overview of what you can do:

- Locate the material you need by product name or by clicking through the categories
- Preview file details the preview function tells you the full name of the file, its size, format, and resolution
- Select the files you wish to download. You can take files from multiple folders, or select all the material in a particular folder or category in one-click operation – there's no need to select each one individually
- Preview your personal 'Download bag' of the files you have selected
- The Mediapool zips your data into a file, which you then download to your computer. You unzip the file to the location of your choice simply by double-clicking the file name. The material is then ready for use.













Short Form Catalog and Handbooks

Get the right product overview

Our range of digital tools to help you in your daily work are complemented by our 'classics' on paper: the Short Form

Catalog and the technical handbooks on the various battery product groups. These remain popular with customers as valuable reference aids.





YouTube Channel

Find the right battery video

Please find a comprehensive selection of Panasonic battery videos at our YouTube channel. You can discover videos about the inner structure of our different battery chemistries, a couple of application videos and

films which explain why batteries sometimes help to save human lives and sharks' lives as well. Are you getting curious? Please follow the QR code to our batteries video world!



White Paper

Find the right technical information

Our white papers give developers and technical professionals the opportunity to leverage the expertise of our specialists for their own projects. We have been manufacturing batteries for a number of decades, and over this time have accumulated

considerable knowledge and experience that we wish to share.



In order to take full advantage of the properties of Ni-MH batteries and also to prevent problems due to improper use, please note the following points during the use and design of battery operated products.

CHARGING

Charging temperature

Charge batteries within an ambient temperature range of 0°C to 45°C. Ambient temperature during charging affects charging efficiency. As charging efficiency is best within a temperature range of 10°C to 30°C, whenever possible place the charger (battery pack) in a location within this temperature range.

At temperatures below 0° C the gas absorption reaction is not adequate, causing gas pressure inside the battery to rise, which can activate the safety vent and lead to leakage of Alkaline gas and deterioration in battery performance.

Charging efficiency drops at temperatures above 40°C. This can disrupt full charging and lead to deterioration in performance and battery leakage.

Parallel charging of batteries

Sufficient care must be taken during the design of the charger when charging batteries connected in parallel. Consult Panasonic when parallel charging is required.

Reverse charging

Never attempt reverse charging. Charging with polarity reversed can cause a reversal in battery polarity causing gas pressure inside the battery to rise, which can activate the safety vent, lead to Alkaline electrolyte leakage, rapid deterioration in battery performance, battery swelling or battery rupture.

Overcharging

Avoid overcharging. Repeated overcharging can lead to deterioration in battery performance. ('Overcharging' means charging a battery when it is already fully charged.)

Rapid charging

To charge batteries rapidly, use the specified charger (or charging method recommended by Panasonic) and follow the correct procedures.

Trickle charging (continuous charging)

Trickle charging cannot be used with Ni-MH batteries, except specific high temperature batteries (please contact Panasonic to get more information). However, after applying a refresh charge using a rapid charge, use a trickle charge of 0.033lt to 0.05lt. Also, to avoid overcharging with trickle charge, which could damage the cell characteristics, a timer measuring the total charge time should be used.

Note: 'lt'

During charging and discharging, 'lt' is a value indicating current and expressed as a multiple of nominal capacity. The current are expressed as multiples of It A, where It A = C_5 Ah/1h. For example, for a 1,500mAh battery of 0.033lt, this value is equal to 1/30 x 1,500, or roughly 50mA.

DISCHARGING

Discharge temperature

Discharge batteries within an ambient temperature range of -10°C to 60°C.

Discharge current level (i. e. the current at which a battery is discharged) affects discharging efficiency. Discharging efficiency is good within a current range of 0.1lt to 2lt.

Discharge capacity drops at temperatures below -10°C or above 45°C. Such decreases in discharge capacity can lead to deterioration in battery performance.

Overdischarge (deep discharge)

Since overdischarging (deep discharge) damages the battery characteristics, do not forget to turn off the switch when discharging, and do not leave the battery connected to the equipment for long periods of time. Also, avoid shipping the battery installed in the equipment.

High-current discharging

As high-current discharging can lead to heat generation and decreased discharging efficiency, consult Panasonic before attempting continuous discharging or pulse discharging at currents larger than 2lt.

STORAGE

Storage temperature and humidity (short-term)

Store batteries in a dry location with low humidity, no corrosive gases, and at a temperature range of -20°C to 45°C. Storing batteries in a location where humidity is extremely high or where temperatures fall below -20°C or rise above +45°C can lead to the rusting of metallic parts and battery leakage due to expansion or contraction in parts composed of organic materials.

Long-term storage (1 year, -20°C to 35°C)

Because long-term storage can accelerate battery self-discharge and lead to the deactivation of reactants, locations where the temperature ranges between 10°C and 30°C are suitable for long-term storage.

When charging for the first time after long-term storage, deactivation of reactants may lead to increased battery voltage and decreased battery capacity. Restore such batteries to original performance by repeating several cycles of charging and discharging.

When storing batteries for more than 1 year, charge at least once a year to prevent leakage and deterioration in performance due to self-discharging.

SERVICE LIFE OF BATTERIES

Cvcle life

Batteries used under proper conditions of charging and discharging can be used 500 cycles or more. Significantly reduced service time in spite of proper charging means that the life of the battery has been exceeded.

Also, at the end of service life, an increase in internal resistance, or an internal short-circuit failure may occur. Chargers and charging circuits should therefore be designed to ensure safety in the event of heat generated upon battery failure at the end of service life.

Service life with long-term use

Because batteries are chemical products involving internal chemical reactions, performance deteriorates not only with use but also during prolonged storage.

Normally, a battery will last 2 years (or 500 cycles) if used under proper conditions and not overcharged or overdischarged. However, failure to satisfy conditions concerning charging, discharging, temperature and other factors during actual use can lead to shortened life (or cycle life) damage to products and deterioration in performance due to leakage and shortened service life.

DESIGN OF PRODUCTS WHICH USE BATTERIES

Connecting batteries and products

Never solder a lead wire and other connecting materials directly to the battery, as doing so will damage the battery's internal safety vent, separator, and other parts made of organic materials. To connect a battery to a product, spot-weld a tab made of Nickel or Nickel-plated steel to the battery's terminal strip, then solder a lead wire to the tab. Perform soldering in as short a time as possible. Use caution in applying pressure to the terminals in cases where the battery pack can be separated from the equipment.

Material for terminals in products using the batteries

Because small amounts of Alkaline electrolyte can leak from the battery seal during extended use or when the safety vent is activated during improper use, a highly Alkaline-resistant material should be used for a product's contact terminals in order to avoid problems due to corrosion.

High Alkaline-resistant metals	Low Alkaline-resistant metals
Nickel, stainless steel, Nickel- plated steel, etc.	Tin, Aluminum, Zinc, Copper, Brass, etc.

(Note that stainless steel generally results in higher contact resistance.)

Temperature related position of batteries in products

Excessively high temperatures (i.e. higher than 45°C) can cause Alkaline electrolyte to leak from the battery, thus damaging the product and shorten battery life by causing deterioration in the separator or other battery parts. Install batteries far from heat-generating parts of the product. The best battery position is in a battery compartment that is composed of an Alkaline-resistant material which isolates the batteries from the product's circuitry. This prevents damage that may be caused by a slight leakage of Alkaline electrolyte from the battery.

Discharge end voltage

The discharge end voltage is determined by the formula given below. Please set the end voltage of each battery at 1.1 volts or less.

Number of batteries arranged serially				
1 to 6 [Number of batteries x 1.0] V				
7 to 12	([Number of batteries - 1] x 1.2) V			

Overdischarge (deep discharge) prevention

Overdischarging (deep discharging) or reverse charging damages the battery characteristics. In order to prevent damage associated with forgetting to turn off the switch or leaving the battery in the equipment for extended periods, preventative options should be incorporated in the equipment. At the same time, it is recommended that leakage current is minimised. Also, the battery should not be shipped inside the equipment.

PROHIBITED ITEMS REGARDING THE BATTERY HANDLING

Panasonic assumes no responsibility for problems resulting from batteries handled in the following manner.

Disassembly

Never disassemble a battery, as the electrolyte inside is strong Alkaline and can damage skin and clothes.

Short-circuiting

Never attempt to short-circuit a battery. Doing so can damage the product and generate heat that can cause burns.

Throwing batteries into a fire or water

Disposing of a battery in fire can cause the battery to rupture. Also avoid placing batteries in water, as this causes batteries to cease to function.

Soldering

Never solder anything directly to a battery. This can destroy the safety features of the battery by damaging the safety vent inside the cap.

Inserting the batteries with their polarities reversed

Never insert a battery with the positive and negative poles reversed as this can cause the battery to swell or rupture.

Overcharging at high currents and reverse charging

Never reverse charge or overcharge with high currents (i.e. higher than rated). Doing so causes rapid gas generation and increased gas pressure, thus causing batteries to swell or rupture.

Charging with an unspecified charger or specified charger that has been modified can cause batteries to swell or rupture. Be sure to indicate this safety warning clearly in all operating instructions as a handling restriction for ensuring safety.

Installation in equipment (with an airtight battery compartment)

Always avoid designing airtight battery compartments. In some cases, gases (oxygen, hydrogen) may be given off, and there is a danger of the batteries bursting or rupturing in the presence of a source of ignition (sparks generated by a motor, switch, etc.).

Use of batteries for other purposes

Do not use a battery in an appliance or purpose for which it was not intended. Differences in specifications can damage the battery or appliance.

Short-circuiting of battery packs

Special caution is required to prevent short circuits. Care must be taken during the design of the battery pack shape to ensure batteries cannot be inserted in reverse. Also, caution must be given to certain structures or product terminal shapes which can make short-circuiting more likely.

Using old and new batteries together

Avoid using old and new batteries together. Also avoid using these batteries with ordinary dry-cell batteries, Ni-Cd batteries or with another manufacturer's batteries. Differences in various characteristic values, etc. can cause damage to batteries or the product.

OTHER PRECAUTIONS

Batteries should always be charged prior to use. Be sure to charge correctly.

FINAL POINT TO KEEP IN MIND

In order to ensure safe battery use and to prolong the battery performance, please consult Panasonic regarding charge and discharge conditions for use and product design prior to the release of a battery-operated product.

FACTORY CERTIFICATIONS

All our production sites are **ISO 9001** and **ISO 14001** certified. Panasonic Energy (Wuxi) Co., Ltd. is also certified according to **OHSAS 18001**.

PRODUCT CERTIFICATIONS

IEC 62133-1

Secondary cells and batteries containing alkaline or other non-acid electrolytes - Safety requirements for portable sealed secondary cells, and for batteries made from them, for use in portable applications - Part 1: Nickel systems.

Applicable products in this catalogue: all BK batteries. Please contact Panasonic if you require CB Test Certificates.

TRANSPORT REGULATION

UN 3496 was brought into the 55th edition of the IATA Dangerous Goods Regulations (DGR) to ensure the list of dangerous goods is "complete" and generally aligned with the UN Model Regulations. This UN Number is only used in sea transport.

Transport by air

These batteries may be shipped by air transport. The batteries are considered not restricted once the shipper complies with Special Provision A199. This may involve the freight forwarder correctly indicating the required text on the air waybill, when an air waybill is used.

The UN Number "UN 3496" is not a UN Number used in air transport and should not be used in association with the description of the goods.

We understand there is some confusion with the mention of "forbidden" against the limited quantity entry for UN 3496, but the special provision makes clear that the entry is only used in sea transport.

Special provision A199

The UN number UN 3496 is only applicable in sea transport. Nickel-metal hydride batteries or nickel-metal hydride battery-powered devices, equipment or vehicles having the potential of a dangerous evolution of heat are not subject to these Regulations provided they are prepared for transport so as to prevent: (a) a short circuit (e.g. in the case of batteries, by the effective insulation of exposed terminals; or, in the case of equipment, by disconnection of the battery and protection of exposed terminals); and (b) unintentional activation.

The words "Not Restricted" and the Special Provision number must be included in the description of the substance on the Air Waybill as required by 8.2.6, when an Air Waybill is issued.

EXPORT CONTROL

Our Ni-MH batteries are not regulated by Wassenaar Agreement / Dual Use. This is only made for Lithium Primary and Lithium-Ion batteries.

IDEAL FOR LESS COMPLEX AND PROFESSIONAL APPLICATIONS





Suitable for nearly every application

High quality and reliability

Good balance in terms of capacity and lifetime

Excellent discharge characteristics

Scan QR code to view product series video.





OVERVIEW

More and more electric products with sophisticated functions require extremely compact and light battery solutions delivering a high level of energy density. To meet these needs Panasonic Ni-MH batteries have been developed and manufactured with Nickel hydroxide for the positive electrode and hydrogen absorbing alloys, capable of absorbing and releasing hydrogen at high-density levels, for the negative electrode. The Ni-MH battery technology is the Ni-Cd (Nickel-Cadmium) successor technology for rechargeable and portable devices. All of our Ni-MH batteries are Cadmium-free, in order not to be harmful to human beings and our environment.

CONSTRUCTION

Ni-MH batteries consist of a positive plate containing Nickel hydroxide as its principal active material, a negative plate mainly composed of hydrogen absorbing alloys, a separator made of fine fibers, an Alkaline electrolyte, a metal case and a sealing plate provided with a self-resealing safety vent. Their basic structure is identical to that of Ni-Cd batteries. With cylindrical Ni-MH batteries, the positive and negative plates are divided by the separator, wound into a coil, inserted into the case, and sealed by the sealing plate through an electrically insulated gasket, see page 14.

Panasonic expands the line of Ni-MH cells that are superior to standard Ni-MH products in applications with low-rate charge at high temperatures. Improvements were made in existing Panasonic Ni-MH cells to the negative plate alloy and

separator fiber density. A different electrolyte composition was achieved to improve performance. Superior long-life characteristics can be achieved when combined with appropriate intermittent charge control circuitry. The intermittent charge consumes 1/30th the electricity compared to trickle charge and more than doubles the expected life of the Ni-MH cells compared to Ni-Cd cells that have been trickle charged.

APPLICATIONS

Ni-MH batteries are suitable for virtually all kinds of application where it matters to reduce complexity and cost. There are seven types of Ni-MH batteries available from Panasonic, all of which deliver a good balance between capacity and battery life, with excellent discharge characteristics. As well as the standard type, Panasonic offers batteries for high ambient temperatures to 75°C (for either high discharge rate or long life), batteries for low temperatures to minus 30°C (designed for automotive application), button-top types, high rate discharge and rapid charge batteries, and infrastructure-type batteries which combine high capacity with efficiency even at low temperatures.

Withhigh performance and reliability throughout, Panasonic Ni-MH batteries are de facto all-rounders, and the applications are correspondingly diverse: Transportation, solar energy technology, medical, household and garden equipment, communications equipment, security equipment and automotive backup are just some of the possible applications powered by Panasonic Ni-MH batteries, see page 23 -27.




STRUCTURE OF NI-MH BATTERIES*1

- 1 Exhaust gas hole
- 2 Safety vent
- 3 Insulation plate
- 4 Tube
- 5 Anode (hydrogen absorbing alloy)
- 6 Separator
- 7 Cathode (Nickel Hydroxide)
- 8 Negative pole (cell can)
- **9** Positive pole
- 10 Top plate
- 11 Gasket
- 12 Collector









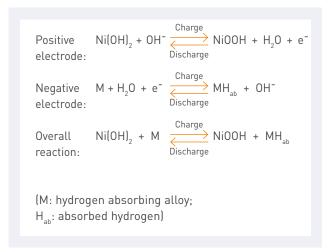
THE PRINCIPLE OF ELECTROCHEMICAL REACTION INVOLVED IN Ni-MH BATTERIES

Hydrogen absorbing alloys

Hydrogen absorbing alloys have a comparatively short history which dates back about 40 years to the discovery of NiFe, MgNi and LaNi, alloys. They are capable of absorbing hydrogen equivalent to about a thousand times of their own volume, generating metal hydrides and also of releasing the hydrogen that they absorbed. These hydrogen absorbing alloys combine metal (A) whose hydrides generate heat exothermically with metal (B) whose hydrides generate heat endothermically to produce the suitable binding energy so that hydrogen can be absorbed and released at or around normal temperature and pressure levels. Depending on how metals A and B are combined, the alloys are classified into the following types: AB (TiFe, etc.), AB₂ (ZnMn₂, etc.), AB₅ (LaNi₅, etc.) and A₂B (Mg₂Ni, etc.). From the perspective of charge and discharge efficiency and durability, the field of candidate

metals suited for use as electrodes in storage batteries is now being narrowed down to AB_5 type alloys in which rare-earth metals, especially metals in the Lanthanum group, and Nickel serve as the host metals; and to AB_2 type alloys in which the Titanium and Nickel serve as the host metals.

Principle of electrochemical reaction involved in batteries Ni-MH batteries employ Nickel hydroxide for the positive electrode similar to Ni-Cd batteries. The hydrogen is stored in a hydrogen absorbing alloy for the negative electrode, and an aqueous solution consisting mainly of potassium hydroxide for the electrolyte. Their charge and discharge reactions are shown on the next pages.

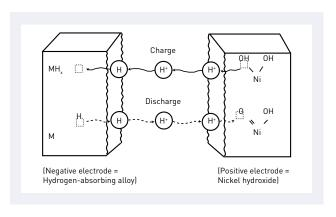


As can be seen by the overall reaction given above, the chief characteristics of the principle behind a Ni-MH battery is that hydrogen moves from the positive to the negative electrode during charge and reverse during discharge, with the electrolyte taking no part in the reaction; which means that there is no accompanying increase or decrease in the electrolyte. A model of this battery's charge and discharge mechanism is shown in the figure on the following pages. These are the useful reactions taking place at the respective boundary faces of the positive and negative electrodes, and to assist one in understanding the principle, the figure shows how the reactions proceed by the transfer of protons (H+).

The hydrogen absorbing alloy negative electrode successfully reduces the gaseous oxygen given off from the positive electrode during overcharge by sufficiently increasing the capacity of the negative electrode which is the same method employed by Ni-Cd batteries.

By keeping the battery's internal pressure constant in this manner, it is possible to seal the battery.

Schematic discharge of Ni-MH battery*1



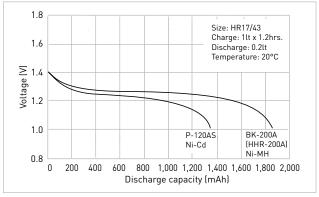
FEATURES

Similarity with Ni-Cd batteries

These batteries have similar discharge characteristics to those of Ni-Cd batteries.

Double the energy density of conventional batteries

Ni-MH batteries have approximately double the capacity compared with Panasonic's standard Ni-Cd batteries.



Cycle life performance

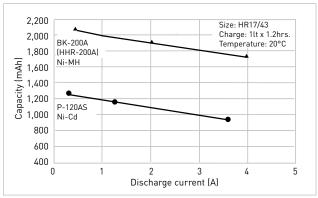
Like Ni-Cd batteries, Ni-MH batteries can be repeatedly charged and discharged for about 500 up to 1,000 cycles. Depending on the battery type even more than 1,200 cycles are available.

Rapid charge in approx. 1 hour

Ni-MH batteries can be rapidly charged in about an hour using a specially designed charger.

Excellent discharge characteristics

Since the internal resistance of Ni-MH batteries is low, continuous high-rate discharge is possible.



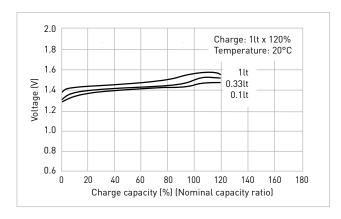
FIVE MAIN CHARACTERISTICS

As with Ni-Cd batteries, Ni-MH batteries have five main characteristics: charge, discharge, storage life, cycle life, and safety.

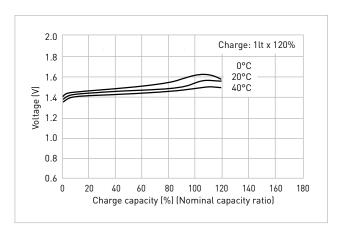
1. Charge characteristics

The charge characteristics of Ni-MH batteries are affected by current, time and temperature. The battery voltage rises when the charge current is increased or when the temperature is low. The charge efficiency differs depending on the current, time, temperature and other factors. U type has a wide temperature range. Repeated charge at high or low temperatures causes the battery performance to deteriorate. Furthermore, repeated overcharge should be avoided since it will downgrade the battery performance. Refer to the section on recommended charge methods for details on how to charge the batteries, see page 20 – 21.

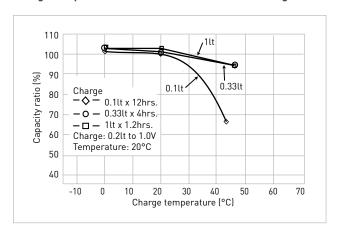
Charge characteristics



Charge temperature characteristics at 1lt charge



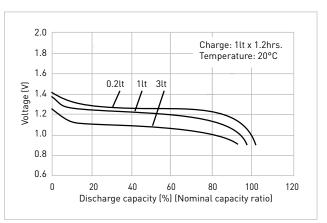
Charge temperature characteristics at various charge rates



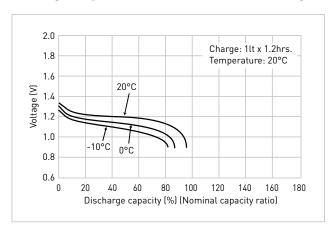
2. Discharge characteristics

The discharge characteristics of Ni-MH batteries are affected by current, temperature, etc., and the discharge voltage characteristics are flat at 1.2V, which is almost the same as for Ni-Cd batteries. The discharge voltage and discharge efficiency decrease in proportion as the current rises or the temperature drops. As with Ni-Cd batteries, repeated charge and discharge of these batteries under high discharge cut-off voltage conditions (more than 1.1V per cell) causes a drop in the discharge voltage (which is sometimes accompanied by a simultaneous drop in capacity). The discharge characteristics can be restored by charge and discharge to a discharge end voltage of down to 1.0V per cell.

Discharge characteristics



Discharge temperature characteristics at 1lt discharge

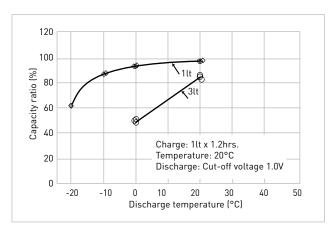


the batteries are left standing and the length of time during which they are left standing. It increases in proportion as the temperature or the shelf-standing time increases. Panasonic's Ni-MH batteries have excellent self-discharge characteristics.

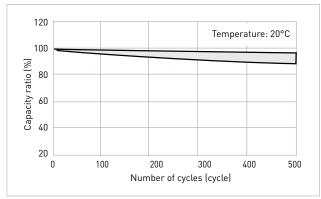
4. Cycle life characteristics

The cycle life of these batteries is governed by the conditions under which they are charged and discharged, temperature and other conditions of use. Under proper conditions of use (example: IEC charge and discharge conditions), these batteries can be charged and discharged for more than 2,000 cycles.

Discharge temperature characteristics



Cycle life characteristics



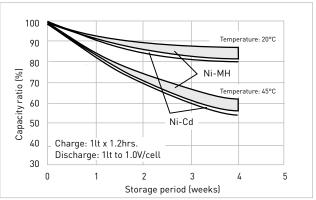
3. Storage characteristics

These characteristics include self-discharge characteristics and restoration characteristics after long-term storage. When batteries are left standing, their capacity generally drops due to self-discharge, but this is restored by charge.

5. Safety

When the internal pressure of these batteries rises due to overcharge, short-circuiting, reverse charge or other abuse or misuse, the self-resealing safety vent is activated to prevent battery damage.

Self-discharge characteristics



Self-discharge is affected by the temperature at which

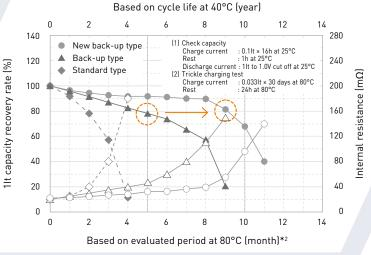
Ni-MH TECHNOLOGIES

INFRASTRUCTURE LONG LIFE TYPE (E.G. BK-120AAHU)

New battery type which provides high temperature durability and long-life adapted to the IEC-U standard.

- Excellent charging and discharging performance in wide temperature conditions (-20°C to 75°C)*1
- Long-life in trickle charging (most suitable for replacing Nickel-Cadmium batteries)
- Fit well for various equipments and applications
- From AAA to F, various size line-up





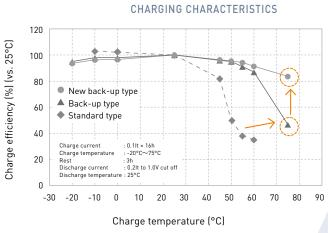
LONG-LIFE (IN TRICKLE CHARGING)

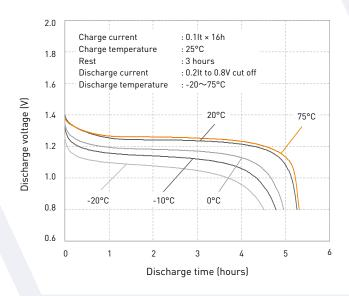
^{*1} Charging temperature BK-60AAAHU $\,$ -10 to 75°C, BK-1100FHU -20 to 85°C

 $^{^{*2}}$ It is accelerated evaluation on the condition that trickle charging current is 0.033lt at 80°C.

EXCELLENT CHARGING PERFORMANCE AT HIGH TEMPERATURE ENVIRONMENT UP TO 75°C







CHARGE METHODS

Charge is the process of restoring a discharged battery to its original capacity. In order for a battery to be usable for a long period of time, it must be charged via the proper

charge method. Various methods are used to charge rechargeable cells, but Panasonic recommends the charge methods described below to charge its Ni-MH batteries.

		Cycle (repetitive) use	Standby (backup) use		
Charge system	Constant-cu	irrent charge	Semi-constant-current	Trickle-	Intermittent
	-∆V cutoff charging method	dT/dt cutoff charging method	charging method	charging method	charging method
Operation overview VB: Battery voltage I ch: Charge current T: Battery surface temperature CV: Constant voltage	VB VB 1 ch 1-2 (hr.)	VB I ch T 1-2 (hr.)	VB I ch I ch I th.)	VB VB I ch O 15 30 (hr.)	VB
Features	Most common rapid- charging method	Charging-circuit cost is comparatively higher, but can prevent overcharge, extending cycle life in comparison to the -∆V cuttoff charging method	Charging circuit is simple and affordable	Charging circuit is simple and affordable Applicable to devices requiring continuous charging for long periods	Charging cost is compa- ratively higher, but sup- ports longer service life than trickle-charging
Charge time	1 – 2 hrs	1 – 2 hrs	15 hrs	30 hrs or longer	15 hrs or longer
Charge current	0.5 – 1 lt	0.5 – 1 lt	max. 0.1 lt		0.1 – 0.5 lt
Trickle-charge current	1/30 – 1/20 lt	1/30 – 1/20 lt	_	1/30 – 1/20 lt	_
Charge level at charge control	Approx. 100 - 120 %	Approx. 100 – 110 %	_	_	Approx. 120 %
Infrastructure backup type	0	0	0	0	0
Button-top type	0	0	_	_	0
Standard type	0	0	_	_	0
High rate discharge & rapid type	0	0	_	_	0
Automotive backup type	_	_	_	_	0

THE STEPS FOR SELECTING A TYPE OF BATTERY FOR USE AS THE POWER SUPPLY OF A DEVICE ARE SHOWN BELOW

Study of the proposed required specifications

Verify the battery specifications required for the power supply of the device and use those conditions as the standards for battery selection. For reference, the technological factors concerning battery selection are shown below.

Battery selection

Using the catalogs and data sheets for the batteries currently produced and marketed, narrow down the number of candidates to a few battery types. From those candidates,

select the one battery that most closely satisfies the ideal conditions required. In actual practice, the selection of a battery is rarely completed as easily as this. In most cases it is necessary to consider eliminating or relaxing some of the proposed specifications, and then select the most suitable battery from among those currently available to meet the adjusted conditions. This process makes it possible to select more economical batteries. If you have any doubts at this stage, consult closely with a battery engineer. In some cases, newly improved or newly developed batteries that are not yet listed in the catalog may be available. Normally the required specifications are also finalised at this stage.

TECHNOLOGICAL FACTORS CONCERNING BATTERY SELECTION

Voltage range			TERMINAL TYPE
V maxV min. Load pattern Continuous load mA (max.) mA (av.) mA (min.) Intermittent load/pulse load	 Rapid charge Trickle float charge Charge time Charge temperature and atmosphere 	Temperature and humidity during use°C max% min% max% min. Temperature and humidity during storage°C max°C min% max% min.	Diameter (mm) max. Height (mm) max. Length (mm) max. Width (mm) max. Mass (g) av. Terminal type
mA (max.)mA (av.)mA (min.) Intermittent time conditions Operating time		BATTERY LIFE Operating life Storage period	OTHERS Atmospheric pressure Mechanical conditions Safety
Stopped time			Interchangeability Marketability Price
		NOF THE BATTERY	

BATTERY TYPE

FEATURES

APPLICATIONS

N TYPE

STANDARD TYPE

• high energy



Handheld device



Home appliance



Medical equipment

B TYPE

BUTTON TOP DRY BATTERY COMPATIBLE

- low self-discharge
- durable for cycle usage



Home appliance



Game



Remote controller

H TYPE

PH TYPE

INFRASTRUCTURE FOR STANDARD/ HIGH RATE DISCHARGE

- long life and high performance at high temp
- available for continuous charging for back up



Emergency light



Security

P TYPE

HIGH RATE DISCHARGE & RAPID CHARGE

• high Power: 10lt discharge



Electric equipment



Cable less vacuum

U TYPE

INFRASTRUCTURE FOR LONG LIFE

 Refinement H type more superb performance for backup usage and extended temperature range



Storage system



Backup for lifts



Solar system



AGV



Wind turbine

W TYPE

AUTOMOTIVE BACKUP

 designed for automotive application back up



E-call/TCU

۵.

F

 \mathbf{m}

STANDARD TYPE N TYPE

Ni-MH battery technology is nowadays the Ni-Cd (Nickel-Cadmium) successor technology for rechargeable and portable devices. These batteries are ideal for less complex and cost sensitive applications. For example medical equipment and handheld devices.

FEATURES

- High versatility for various application
- Good balance in terms of capacity and lifetime
- Various sizes for wide range of applications

MODEL NUMBER (EXAMPLE)

BK-70AA

Diameter: AAA, AA, A

Multiply this by 10 to obtain the rated capacity

(some exceptions)
Nickel-Metal Hydride battery

APPLICATIONS

- Medical
- Communication
- Shaver
- Toothbrush
- Navigation device
- Torchlight
- Measurement
- Two way radio
- Construction sites signaling
- UPS, etc.

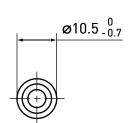
Model number	Old model number	Dia- meter	Size	Nominal voltage (V)	Nominal capacity (mAh)	Typical capacity (mAh)	Diameter (mm)	Total height (mm)	Weight (g)	IEC	Page
BK-70AAAJ	HHR-70AAAJ	AAA	AAA	1.2	700	730	10.5 +0/-0.7	44.5 +0/-1.5	12	HR11/45	24
BK-70AA	HHR-70AA	AA	AA	1.2	700	780	14.5 +0/-0.7	49.0 +0/-1.5	18	HR15/49	25
BK-110AA0	HHR-110AA0	AA	AA	1.2	1,100	1,180	14.5 +0/-0.7	50.5 +0/-1.5	24	HR15/51	26
BK-150AA	HHR-150AA	AA	AA	1.2	1,500	1,580	14.5 +0/-0.7	50.5 +0/-1.5	25	HR15/51	27
BK-200AAP	-	AA	AA	1.2	1,900	2,000	14.5 +0/-0.7	50.5 +0/-1.5	28	HR15/51	28
BK-200A	HHR-200A	AA	4/5A	1.2	2,000	2,040	17.0 +0/-0.7	43.0 +0/-1.5	32	HR17/43	29
BK-210A	HHR-210A	А	Α	1.2	2,100	2,200	17.0 +0/-0.7	50.0 +0/-2.0	36	HR17/50	30
BK-250A	-	А	Α	1.2	2,450	2,600	17.0 +0/-0.7	50.0 +0/-2.0	37	HR17/50	31
BK-380A	HHR-380A	А	L-A	1.2	3,700	3,800	17.0 +0/-0.7	67.0 +0/-2.0	53	HR17/67	32
BK-450A	HHR-450A	LFat/A	LFat/A	1.2	4,200	4,500	18.2 +0/-0.7	67.5 +0/-1.5	61	-	33



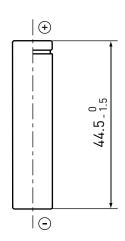
BK-70AAAJ

HHR-70AAAJ (OLD)

DIMENSIONS (MM)





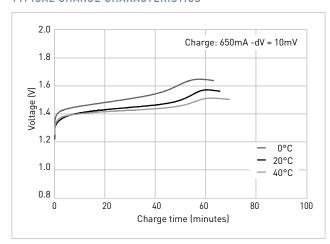


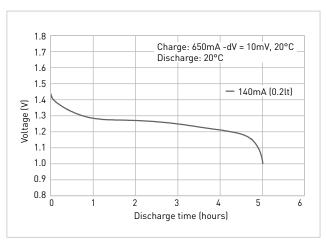
Sp	ecifications		BK-70AAAJ
Di	ameter (mm)	10.5 +0/-0.7	
То	tal height (mm)		44.5 +0/-1.5
Αp	proximate weight (g	ı)	12
No	ominal voltage (V)	•	1.2
ъ:		Typical capacity*2 (mAh)	730
וט	scharge capacity*1	Nominal capacity*3 (mAh)	700
	prox. internal imperate (mΩ)	35	
01		Standard (mA x hrs.)	70 x 16
Un	arge	Rapid*4 (mA x hrs.)	650 x 1.2
	Channa (9C)	Standard	0 to 45
a	Charge (°C)	Rapid	0 to 40
atur	Discharge (°C)		-10 to 65
nper		<1 year	-20 to 35
Ambient temperature	Stanoon (9C)	<6 months	-20 to 45
bien	Storage (°C)	<1 month	-20 to 55
An	č	<1 week	-20 to 65

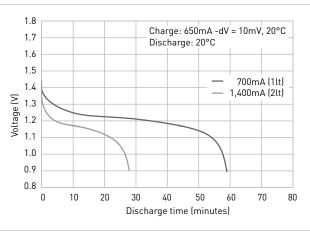
STANDARD TYPE AAA SIZE (HR11/45)

N TYPE

TYPICAL CHARGE CHARACTERISTICS





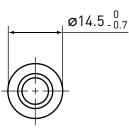


- $^{\ast 1}$ After charging at 0.1lt for 16 hours, discharging at 0.2lt.
- $\ensuremath{^{*2}}$ Average capacity (mAh). For reference only.
- *3 Rated capacity (mAh).
- *4 Need specially designed control system. Please contact Panasonic for details.

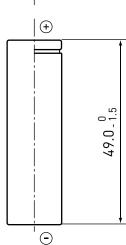
BK-70AA

HHR-70AA(OLD)

DIMENSIONS (MM)





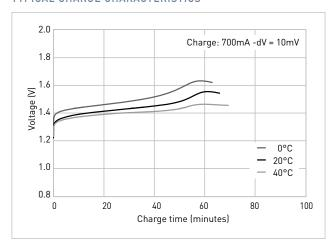


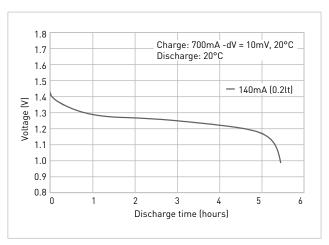
Sp	ecifications	BK-70AA	
Dia	ameter (mm)		14.5 +0/-0.7
То	tal height (mm)	•	49.0 +0/-1.5
Αp	proximate weight (g	ıl	18
No	ominal voltage (V)		1.2
n:	scharge capacity*1	Typical capacity*2 (mAh)	780
וט	scriarge capacity.	Nominal capacity*3 (mAh)	700
	prox. internal impe ate (mΩ)	25	
Ch		Standard (mA x hrs.)	70 x 16
Cn	narge	Rapid*4 (mA x hrs.)	700 x 1.2
	Charge (°C)	Standard	0 to 45
e e	Cliarge (*C)	Rapid	0 to 40
atur	Discharge (°C)		-10 to 65
mper		<1 year	-20 to 35
nt te	Storage (°C)	<6 months	-20 to 45
Ambient temperature	Storage (C)	<1 month	-20 to 55
An		<1 week	-20 to 65

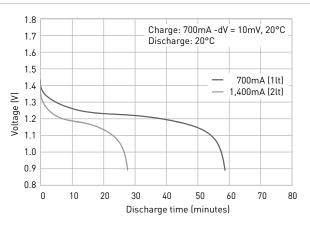
STANDARD TYPE AA SIZE (HR15/49)

N TYPE

TYPICAL CHARGE CHARACTERISTICS





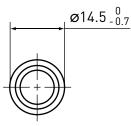


- $^{\ast 1}$ After charging at 0.1lt for 16 hours, discharging at 0.2lt.
- *2 Average capacity (mAh). For reference only.
- *3 Rated capacity (mAh).
- *4 Need specially designed control system. Please contact Panasonic for details.

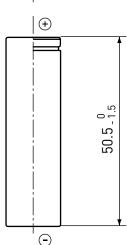
BK-110AA0

HHR-110AAO (OLD)

DIMENSIONS (MM)





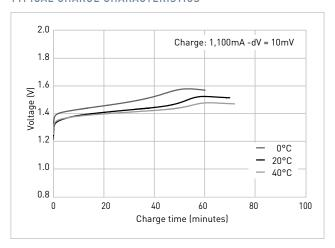


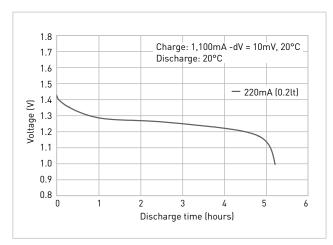
Sp	ecifications		BK-110AA0
Diameter (mm)			14.5 +0/-0.7
То	tal height (mm)		50.5 +0/-1.5
Αp	proximate weight (g	j)	24
No	ominal voltage (V)		1.2
D:	scharge capacity*1	Typical capacity*2 (mAh)	1,180
וט	scharge capacity	Nominal capacity*3 (mAh)	1,100
	prox. internal impe ate (mΩ)	16	
Ch		Standard (mA x hrs.)	110 x 16
Un	arge	Rapid*4 (mA x hrs.)	1,100 x 1.2
	Charge (°C)	Standard	0 to 45
a	Charge (*C)	Rapid	0 to 40
atur	Discharge (°C)		-10 to 65
nper		<1 year	-20 to 35
e cross	Storage (9C)	<6 months	-20 to 45
Ambient temperature	Storage (°C)	<1 month	-20 to 55
An		<1 week	-20 to 65

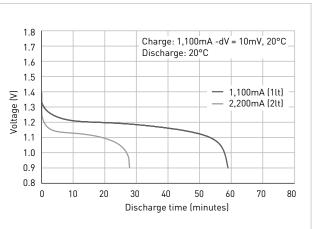
STANDARD TYPE AA SIZE (HR15/51)

N TYPE

TYPICAL CHARGE CHARACTERISTICS







 $^{^{\}ast 1}$ After charging at 0.1lt for 16 hours, discharging at 0.2lt.

 $[\]ensuremath{^{*2}}$ Average capacity (mAh). For reference only.

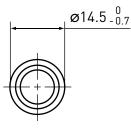
^{*3} Rated capacity (mAh).

^{*4} Need specially designed control system. Please contact Panasonic for details.

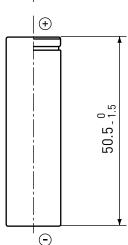
BK-150AA

HHR-150AA (OLD)

DIMENSIONS (MM)





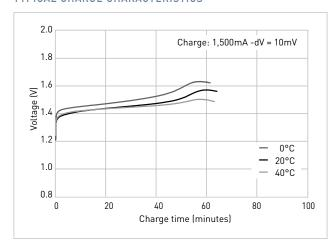


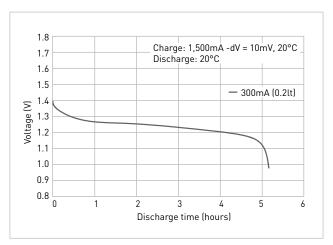
Sp	ecifications		BK-150AA
Dia	ameter (mm)	14.5 +0/-0.7	
То	tal height (mm)		50.5 +0/-1.5
Αp	proximate weight (g	j)	25
No	ominal voltage (V)		1.2
D:	scharge capacity*1	Typical capacity*2 (mAh)	1,580
וט	scharge capacity	Nominal capacity*3 (mAh)	1,500
	prox. internal impe ate (mΩ)	23	
Ch		Standard (mA x hrs.)	150 x 16
Cn	arge	Rapid*4 (mA x hrs.)	1,500 x 1.2
	Charge (°C)	Standard	0 to 45
a)	Charge (*C)	Rapid	0 to 40
atur	Discharge (°C)		-10 to 65
Ambient temperature		<1 year	-20 to 35
E Ctorono (00	Storage (°C)	<6 months	-20 to 45
Dier	Storage (*C)	<1 month	-20 to 55
AIT		<1 week	-20 to 65

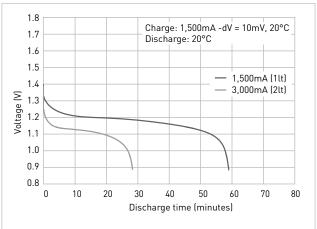
STANDARD TYPE AA SIZE (HR15/51)

N TYPE

TYPICAL CHARGE CHARACTERISTICS







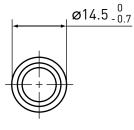
- *1 After charging at 0.1lt for 16 hours, discharging at 0.2lt.
- $\ensuremath{^{*2}}$ Average capacity (mAh). For reference only.
- *3 Rated capacity (mAh).
- *4 Need specially designed control system. Please contact Panasonic for details.

BK-200AAP

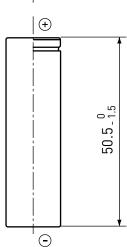
STANDARD TYPE AA SIZE (HR15/51)

N TYPE

DIMENSIONS (MM)

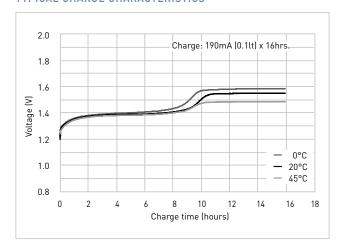


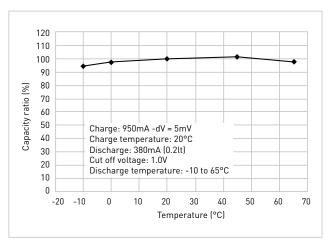


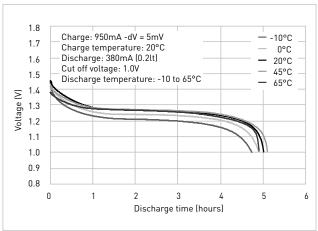


Sp	ecifications	BK-200AAP	
Di	ameter (mm)	14.5 +0/-0.7	
То	tal height (mm)		50.5 +0/-1.5
Αp	proximate weight (g	ıl	28
No	ominal voltage (V)	•	1.2
ъ:		Typical capacity*2 (mAh)	1,980
וט	scharge capacity*1	Nominal capacity*3 (mAh)	1,900
	prox. internal impe ate (mΩ)	20	
01		Standard (mA x hrs.)	190 x 16
Cn	narge	Rapid*4 (mA x hrs.)	1,900 x 1.2
	Charra (9C)	Standard	0 to 45
d)	Charge (°C)	Rapid	0 to 40
atur	Discharge (°C)		-10 to 65
nper		<1 year	-20 to 35
Ambient temperature	Storage (9C)	<6 months	-20 to 45
pien	Storage (°C)	<1 month	-20 to 55
An		<1 week	-20 to 65

TYPICAL CHARGE CHARACTERISTICS





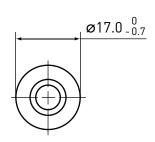


- $^{\ast 1}$ After charging at 0.1lt for 16 hours, discharging at 0.2lt.
- *2 Average capacity (mAh). For reference only.
- *3 Rated capacity (mAh).
- *4 Need specially designed control system. Please contact Panasonic for details.

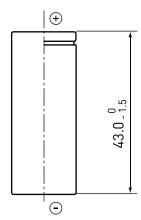
BK-200A

HHR-200A (OLD)

DIMENSIONS (MM)





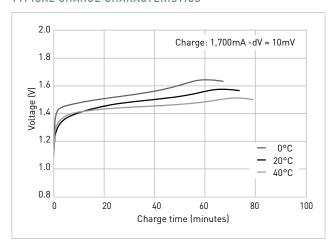


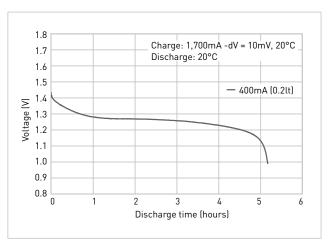
Sp	ecifications	BK-200A	
Di	ameter (mm)	17.0 +0/-0.7	
То	tal height (mm)		43.0 +0/-1.5
Αį	proximate weight (g)	32
No	ominal voltage (V)		1.2
D:	scharge capacity*1	Typical capacity*2 (mAh)	2,040
וט	scriar ge capacity.	Nominal capacity*3 (mAh)	2,000
	pprox. internal impe ate (mΩ)	20	
CL		Standard (mA x hrs.)	200 x 16
Cr	narge	Rapid*4 (mA x hrs.)	1,700 x 1.2
	Charra (9C)	Standard	0 to 45
d)	Charge (°C)	Rapid	0 to 40
atur	Discharge (°C)		-10 to 65
nper		<1 year	-20 to 35
Ambient temperature	Chamana (00)	<6 months	-20 to 45
bien	Storage (°C)	<1 month	-20 to 55
Am		<1 week	-20 to 65

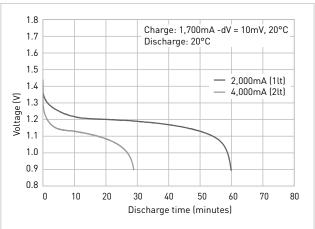
STANDARD TYPE 4/5A SIZE (HR17/43)

N TYPE

TYPICAL CHARGE CHARACTERISTICS





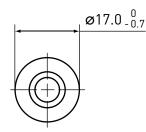


- *1 After charging at 0.1lt for 16 hours, discharging at 0.2lt.
- *2 Average capacity (mAh). For reference only.
- *3 Rated capacity (mAh).
- *4 Need specially designed control system. Please contact Panasonic for details.

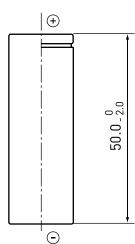
BK-210A

HHR-210A (OLD)

DIMENSIONS (MM)





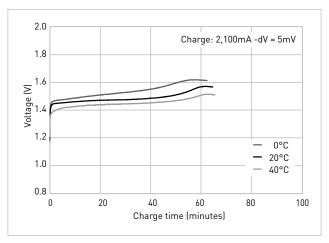


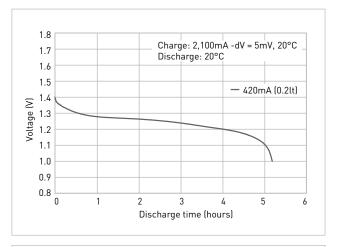
Specifications			BK-210A
Dia	ameter (mm)	17.0 +0/-0.7	
То	tal height (mm)		50.0 +0/-2.0
Аp	proximate weight (g	ı)	36
No	ominal voltage (V)		1.2
		Typical capacity*2 (mAh)	2,200
וט	scharge capacity*1	Nominal capacity*3 (mAh)	2,100
	prox. internal impe ate (mΩ)	dance at 1,000Hz at charged	20
Charge		Standard (mA x hrs.)	210 x 16
		Rapid*4 (mA x hrs.)	2,100 x 1.2
	Charge (°C)	Standard	0 to 45
ature		Rapid	0 to 40
	Discharge (°C)	-10 to 65	
nper	Storage (°C)	<1 year	-20 to 35
Ambient temperature		<6 months	-20 to 45
		<1 month	-20 to 55
		<1 week	-20 to 65

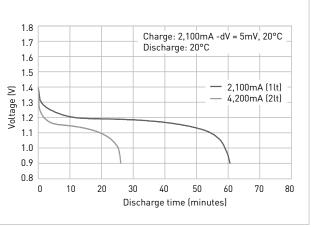
STANDARD TYPE A SIZE (HR17/50)

N TYPE

TYPICAL CHARGE CHARACTERISTICS







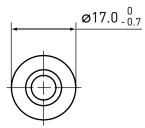
- *1 After charging at 0.1lt for 16 hours, discharging at 0.2lt.
- $\ensuremath{^{*2}}$ Average capacity (mAh). For reference only.
- *3 Rated capacity (mAh).
- *4 Need specially designed control system. Please contact Panasonic for details.

BK-250A

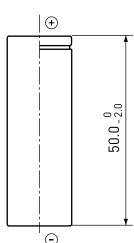
LOW TEMPERATURE TYPE A SIZE (HR17/50)

N TYPE

DIMENSIONS (MM)

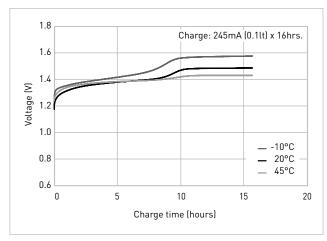


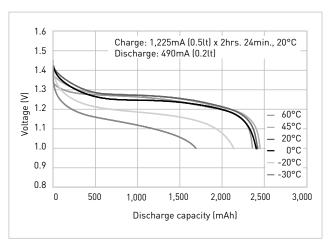
Panasonic Mickel-Metal Hydride NF-MH

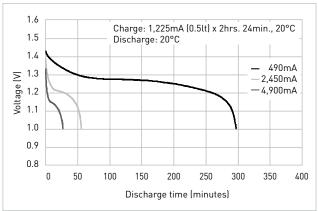


Sp	ecifications	BK-250A		
Di	ameter (mm)	17.0 +0/-0.7		
То	tal height (mm)	50.0 +0/-2.0		
Αp	proximate weight (g	37		
No	ominal voltage (V)	1.2		
		Typical capacity*2 (mAh)	2,600	
וט	scharge capacity*1	Nominal capacity*3 (mAh)	2,450	
	prox. internal impe ate (mΩ)	20		
٥.	Standard (mA x hrs.)		245 x 16	
Cn	narge	Rapid*4 (mA x hrs.)	2,450 x 1.2	
d)	Charge (°C)	Standard	0 to 45	
ature		Rapid	0 to 40	
Ambient temperature	Discharge (°C)	-30 to 65		
	Storage (°C)	<1 year	-30 to 35	
		<6 months	-30 to 45	
		<1 month	-30 to 55	

TYPICAL CHARGE CHARACTERISTICS





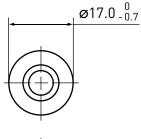


- *1 After charging at 0.1lt for 16 hours, discharging at 0.2lt.
- *2 Average capacity (mAh). For reference only.
- *3 Rated capacity (mAh).
- *4 Need specially designed control system. Please contact Panasonic for details.

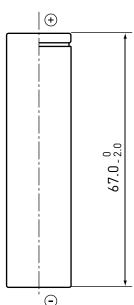
BK-380A

HHR-380A (OLD)

DIMENSIONS (MM)





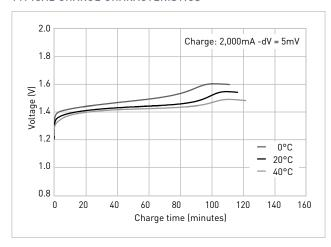


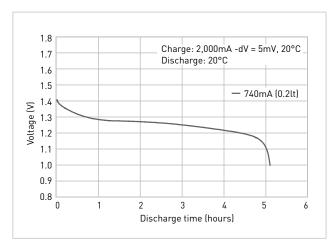
Sp	ecifications		BK-380A
Dia	ameter (mm)	17.0 +0/-0.7	
То	tal height (mm)		67.0 +0/-2.0
Αp	proximate weight (g	ıl	53
No	minal voltage (V)		1.2
D:		Typical capacity*2 (mAh)	3,800
וט	scharge capacity*1	Nominal capacity*3 (mAh)	3,700
	prox. internal impe ate (mΩ)	dance at 1,000Hz at charged	25
Charge		Standard (mA x hrs.)	370 x 16
		Rapid*4 (mA x hrs.)	2,000 x 1.2
	Charge (°C)	Standard	0 to 45
Ambient temperature		Rapid	0 to 40
	Discharge (°C)	-10 to 65	
	Storage (°C)	<1 year	-20 to 35
		<6 months	-20 to 45
		<1 month	-20 to 55
		<1 week	-20 to 65

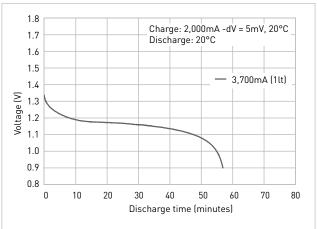
STANDARD TYPE L-A SIZE (HR17/67)

N TYPE

TYPICAL CHARGE CHARACTERISTICS








- *1 After charging at 0.1lt for 16 hours, discharging at 0.2lt.
- $\ensuremath{^{*2}}$ Average capacity (mAh). For reference only.
- *3 Rated capacity (mAh).
- *4 Need specially designed control system. Please contact Panasonic for details.

BK-450A

HHR-450A (OLD)

DIMENSIONS (MM)



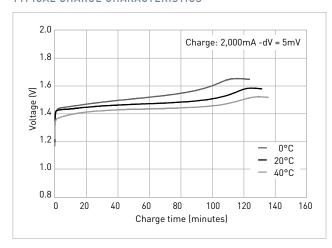
Sp	ecifications	BK-450A	
Di	ameter (mm)	18.2 +0/-0.7	
То	tal height (mm)	67.5 +0/-1.5	
Αŗ	proximate weight (g	61	
No	ominal voltage (V)		1.2
D:	scharge capacity*1	Typical capacity*2 (mAh)	4,500
וט	scriar ge capacity **	Nominal capacity*3 (mAh)	4,200
	oprox. internal impe ate (mΩ)	25	
Standard (mA x hrs.)			420 x 16
Charge		Rapid*4 (mA x hrs.)	2,000 x 1.2
	Charge (°C)	Standard	0 to 45
a		Rapid	0 to 40
atur	Discharge (°C)	-10 to 65	
nper	Storage (°C)	<1 year	-20 to 35
Ambient temperature		<6 months	-20 to 45
bier		<1 month	-20 to 55
An		<1 week	-20 to 65

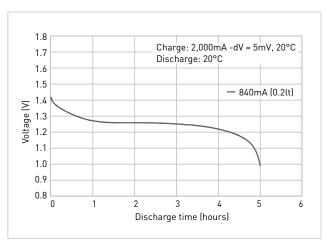
STANDARD TYPE LFAT/A SIZE

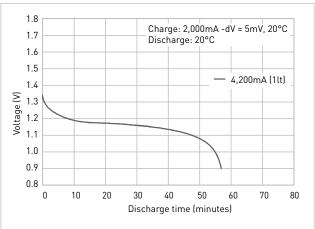
 $\emptyset 18.2_{-0.7}^{-0}$

N TYPE

TYPICAL CHARGE CHARACTERISTICS







- *1 After charging at 0.1lt for 16 hours, discharging at 0.2lt.
- $\ensuremath{^{*2}}$ Average capacity (mAh). For reference only.
- *3 Rated capacity (mAh).
- *4 Need specially designed control system. Please contact Panasonic for details.

.

BUTTON TOP TYPE

B TYPE

The Panasonic button type batteries are compatible with dry batteries such as Alkaline and can be used up to 1,800 times based on IEC*1 standards. Besides they provide a high capacity level and a low self-discharge.

FEATURES

- Offers long charge / discharge cycle life, about 1,800 times
- Low self-discharge and long storage life (still have 90% capacity after storage for 1 year)
- Compatibility with Alkaline battery

APPLICATIONS

- Flash light
- Personal digital assistant
- Toothbrush
- Shaver
- Remote control, etc.

MODEL NUMBER (EXAMPLE)

BK-80AAAB

Cap shape: button top type

Diameter: AAA, AA

Multiply this by 10 to obtain the rated capacity

(some exceptions)

Nickel-Metal Hydride battery

Model number	Old model number	Dia- meter	Size	Nominal voltage (V)	Nominal capacity (mAh)	Typical capacity (mAh)	Diameter (mm)	Total height (mm)	Weight (g)	IEC	Page
BK-80AAAB*1	HHR-80AAAB	AAA	AAA	1.2	750	780	10.5 +0/-0.7	44.5 +0/-1.0	12	HR11/45	35
BK-200AAB*2	-	AA	AA	1.2	1,900	2,000	14.5 +0/-0.7	50.5 +0/-1.0	28	HR15/51	36



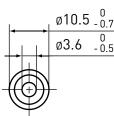
^{*1} Compatible with consumer AAA size.

^{*2} Compatible with consumer AA size.

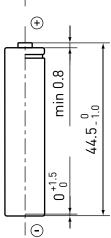
BK-80AAAB

HHR-80AAAB (OLD)

DIMENSIONS (MM)





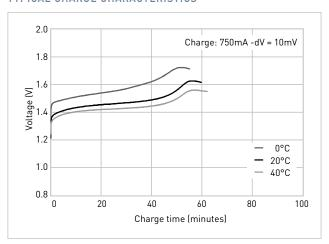


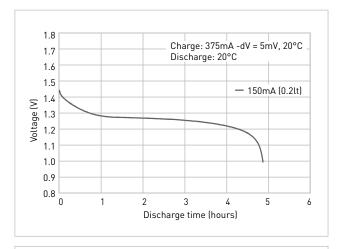
Sp	ecifications		BK-80AAAB
Diameter (mm)			10.5 +0/-0.7
То	tal height (mm)	44.5 +0/-1.0	
Αp	proximate weight (g	ı)	12
No	ominal voltage (V)		1.2
D: 1 : *1		Typical capacity*2 (mAh)	780
וט	scharge capacity*1	Nominal capacity*3 (mAh)	750
	prox. internal impe ate (mΩ)	30	
Charge		Standard (mA x hrs.)	75 x 16
		Rapid*4 (mA x hrs.)	750 x 1.2
	Charge (°C)	Standard	0 to 45
a		Rapid	0 to 40
Ambient temperature	Discharge (°C)	-10 to 65	
	Storage (°C)	<1 year	-20 to 35
		<6 months	-20 to 45
		<1 month	-20 to 55
		<1 week	-20 to 65

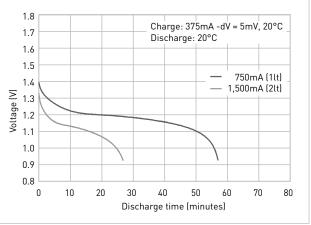
BUTTON TOP TYPE AAA SIZE (HR11/45)

B TYPE

TYPICAL CHARGE CHARACTERISTICS







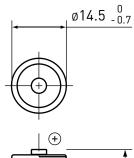
- *1 After charging at 0.1lt for 16 hours, discharging at 0.2lt.
- $\ensuremath{^{*2}}$ Average capacity (mAh). For reference only.
- *3 Rated capacity (mAh).
- *4 Need specially designed control system. Please contact Panasonic for details.

BK-200AAB

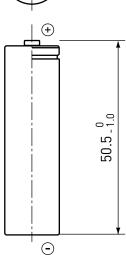
BUTTON TOP TYPE AA SIZE (HR15/51)

B TYPE

DIMENSIONS (MM)

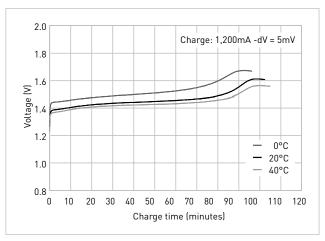


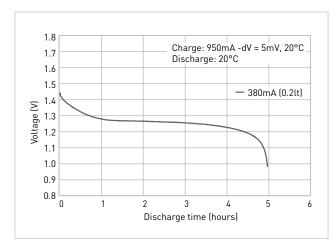


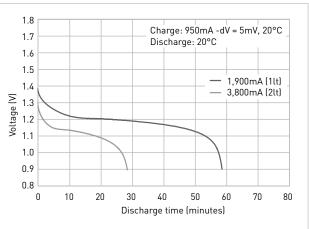


Sp	ecifications	BK-200AAB	
Di	ameter (mm)	14.5 +0/-0.7	
То	tal height (mm)	50.5 +0/-1.0	
Ap	proximate weight (g	28	
No	ominal voltage (V)		1.2
n:	scharge capacity*1	Typical capacity*2 (mAh)	2,000
וט	scriar ge capacity "	Nominal capacity*3 (mAh)	1,900
	prox. internal impe ate (mΩ)	25	
CL	narge	Standard (mA x hrs.)	190 x 16
CI	iai ye	Rapid*4 (mA x hrs.)	1,200 x 1.2
	Charge (°C)	Standard	0 to 45
a		Rapid	0 to 40
atur	Discharge (°C)	-10 to 65	
nper	Storage (°C)	<1 year	-20 to 35
ıt ter		<6 months	-20 to 45
Ambient temperature		<1 month	-20 to 55
An		<1 week	-20 to 65

TYPICAL CHARGE CHARACTERISTICS







- *1 After charging at 0.1lt for 16 hours, discharging at 0.2lt.
- $\ensuremath{^{*2}}$ Average capacity (mAh). For reference only.
- *3 Rated capacity (mAh).
- *4 Need specially designed control system. Please contact Panasonic for details.

4

INFRASTRUCTURE STANDARD TYPE

H TYPE

The expected life of these back-up batteries is about 4 to 6 years and therefore approximately twice the lifetime compared to standard Ni-MH batteries. In addition they are capable of delivering excellent charge characteristics at high temperature (60°C) . Recommended applications are for example emergency light, solar application and back-up for base station.

FEATURES

- Enables use in wide range of temperatures (-10 to +60)
- Small size with long operational life (4-6 years)

APPLICATIONS

- Medical equipment
- Emergency lighting
- POS system
- Solar window shutter
- Shaver, etc.

MODEL NUMBER (EXAMPLE)

BK-70AAH

Infrastructure for standard
Diameter: AAA, AA, A, F
Multiply this by 10 to obtain the rated capacity
(some exceptions)

Nickel-Metal Hydride battery

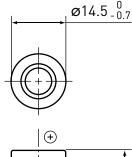
Model number	Old model number	Dia- meter	Size	Nominal voltage (V)	Nominal capacity (mAh)		Diameter (mm)	Total height (mm)	Weight (g)	IEC	Page
BK-70AAH	-	AA	AA	1.2	700	750	14.5 +0/-0.7	49.0 +0/-1.5	18	HR15/49	38
BK-110AAH	-	AA	AA	1.2	1,100	1,180	14.5 +0/-0.7	50.5 +0/-1.5	24	HR15/51	39
BK-150AAH	-	AA	AA	1.2	1,450	1,530	14.5 +0/-0.7	50.5 +0/-1.5	25	HR15/51	40
BK-160AH	-	Α	4/5A	1.2	1,600	1,720	17.0 +0/-0.7	43.0 +0/-1.5	29	HR17/43	41
BK-210AH	HHR-210AH	Α	Α	1.2	1,900	2,050	17.0 +0/-0.7	50.0 +0/-2.0	35	HR17/50	42
BK-370AH	HHR-370AH	LFat/A	LFat/A	1.2	3,500	3,700	18.2 +0/-0.7	67.5 +0/-1.5	60	-	43



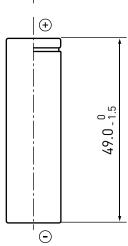
BK-70AAH

HHR-70AAH (OLD)

DIMENSIONS (MM)





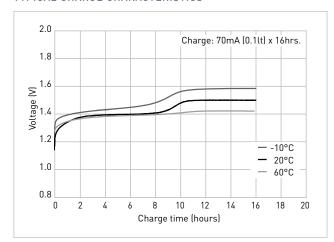


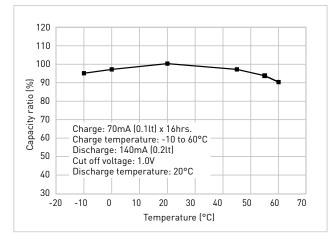
Sp	ecifications	BK-70AAH	
Dia	ameter (mm)	14.5 +0/-0.7	
To	tal height (mm)		49.0 +0/-1.5
Аp	proximate weight (ç	ıl	18
No	minal voltage (V)		1.2
D:	scharge canacity*1	Typical capacity*2 (mAh)	750
Discharge capacity*1		Nominal capacity*3 (mAh)	700
	prox. internal impe ite (mΩ)	25	
		Standard (mA x hrs.)	70 x 16
O.		Rapid*4 (mA x hrs.)	350 x 2.4
Cn	arge	Low rate (mA x hrs.)	35 x 32
		Low rate (MA x nrs.)	23 x 48
		Standard	-10 to 60
	Charge (°C)	Low rate	-10 10 80
e .		Rapid	-10 to 45
atur	Discharge (°C)		-10 to 60
Ambient temperature Discharge (°C) Storage (°C)		<1 year	-20 to 35
	Storago (°C)	<6 months	-20 to 45
	Storage (*C)	<1 month	-20 to 55
An	č	<1 week	-20 to 65

INFRASTRUCTURE FOR STANDARD AA SIZE (HR15/49)

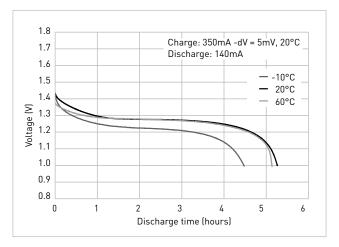
H TYPE

TYPICAL CHARGE CHARACTERISTICS





TYPICAL DISCHARGE CHARACTERISTICS



- *1 After charging at 0.1lt for 16 hours, discharging at 0.2lt.
- *2 Average capacity (mAh). For reference only.
- *3 Rated capacity (mAh).
- *4 Need specially designed control system. Please contact Panasonic for details.

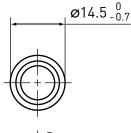
I

BK-110AAH

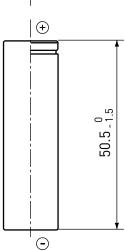
INFRASTRUCTURE FOR STANDARD AA SIZE (HR15/51)

H TYPE

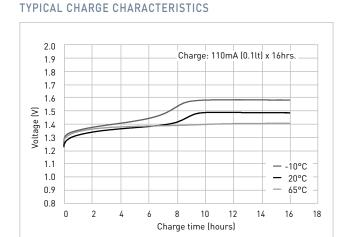
DIMENSIONS (MM)

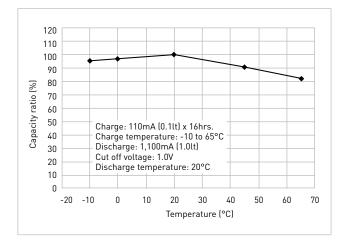




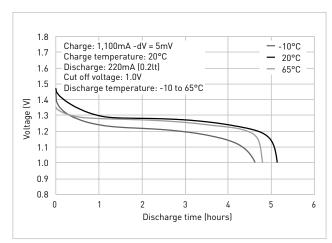


Specifications		BK-110AAH	
Diameter (mm)		14.5 +0/-0.7	
Total height (mm)		50.5 +0/-1.5	
pproximate weight (g)	24	
lominal voltage (V)		1.2	
:	Typical capacity*2 (mAh)	1,180	
ischarge capacity*1	Nominal capacity*3 (mAh)	1,100	
pprox. internal impe tate (mΩ)	17		
	Standard (mA x hrs.)	110 x 16	
	Rapid*4 (mA x hrs.)	1,100 x 2.4	
harge		55 x 32	
	Low rate (mA x hrs.)	37 x 48	
	Low rate	40	
Charge (°C)	Standard	-10 to 60	
	Rapid	-10 to 45	
Discharge (°C)		-10 to 60	
	<1 year	-20 to 35	
Stores (9C)	<6 months	-20 to 45	
Storage (°C)	<1 month	-20 to 55	
Discharge (°C) Storage (°C)	<1 week	-20 to 65	





TYPICAL DISCHARGE CHARACTERISTICS



- $^{\ast 1}$ After charging at 0.1lt for 16 hours, discharging at 0.2lt.
- *2 Average capacity (mAh). For reference only.
- *3 Rated capacity (mAh).
- *4 Need specially designed control system. Please contact Panasonic for details.

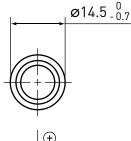
I

BK-150AAH


INFRASTRUCTURE FOR STANDARD AA SIZE (HR15/51)

H TYPE

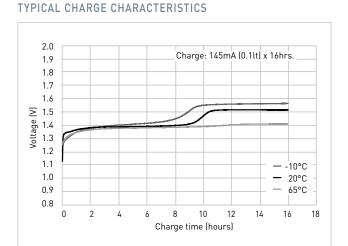
DIMENSIONS (MM)

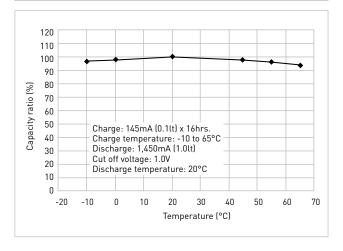




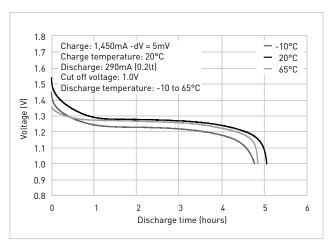


Specific	ations		BK-150AAH
Diamet	14.5 +0/-0.7		
Total he	eight (mm)	•	50.5 +0/-1.5
Approx	imate weight (g	ıl	25
Nomina	l voltage (V)		1.2
Dischar	ge capacity*1	Typical capacity*2 (mAh)	1,530
DISCIIdi	ge capacity.	Nominal capacity*3 (mAh)	1,450
Approx.	. internal impe nΩ)	17	
		Standard (mA x hrs.)	145 x 16
01		Rapid*4 (mA x hrs.)	1,450 x 1.2
Charge		Low rate (mA x hrs.)	73 x 32
		Low rate (MA X NFS.)	48 x 48
		Low rate	-10 to 60
Cha	rge (°C)	Standard	-10 10 60
υ		Rapid	-10 to 45
Discharge (°C)			-10 to 60
Discharge (°C) Storage (°C)		<1 year	-20 to 35
	(00)	<6 months	-20 to 45
	Storage (°C) <1 month		-20 to 55
An	ŧ i	<1 week	-20 to 65





TYPICAL DISCHARGE CHARACTERISTICS



- $^{\ast 1}$ After charging at 0.1lt for 16 hours, discharging at 0.2lt.
- *2 Average capacity (mAh). For reference only.
- *3 Rated capacity (mAh).
- *4 Need specially designed control system. Please contact Panasonic for details.

I

BK-160AH

INFRASTRUCTURE FOR STANDARD 4/5A SIZE (HR17/43)

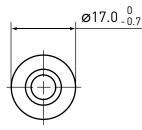
4

0.8

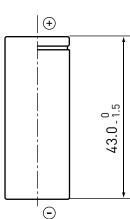
H TYPE

16 18

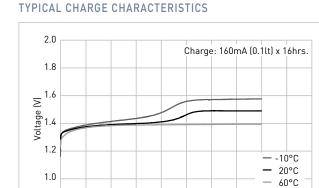
DIMENSIONS (MM)





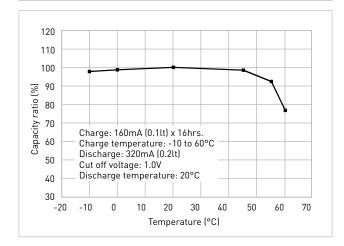


Specifications		BK-160AH	
Diameter (mm)	17.0 +0/-0.7		
Total height (mm)		43.0 +0/-1.5	
Approximate weight (g)	29	
Nominal voltage (V)		1.2	
D: 1 : +1	Typical capacity*2 (mAh)	1,720	
Discharge capacity*1	Nominal capacity*3 (mAh)	1,600	
Approx. internal impe state (mΩ)	20		
	Standard (mA x hrs.)	160 x 16	
n.	Rapid*4 (mA x hrs.)	800 x 2.4	
Charge	Low rate (mA x hrs.)	80 x 32	
	Low rate (mA x nrs.)	53 x 48	
	Standard	40	
Charge (°C)	Low rate	-10 to 60	
,	Rapid	-10 to 45	
Discharge (°C)		-10 to 60	
2	<1 year	-20 to 35	
Storage (°C)	<6 months	-20 to 45	
Discharge (°C) Storage (°C)	<1 month	-20 to 55	
	<1 week	-20 to 65	

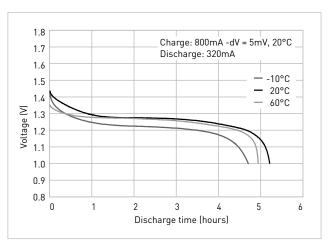


8 10 12

Charge time (hours)



TYPICAL DISCHARGE CHARACTERISTICS

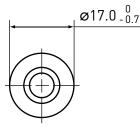


- *1 After charging at 0.1lt for 16 hours, discharging at 0.2lt.
- *2 Average capacity (mAh). For reference only.
- *3 Rated capacity (mAh).
- *4 Need specially designed control system. Please contact Panasonic for details.

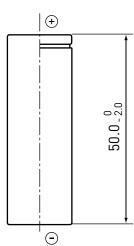
BK-210AH

HHR-210AH (OLD)

DIMENSIONS (MM)





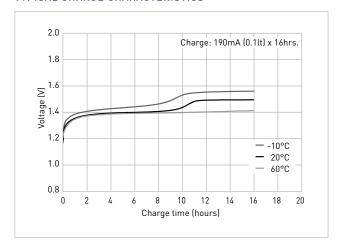


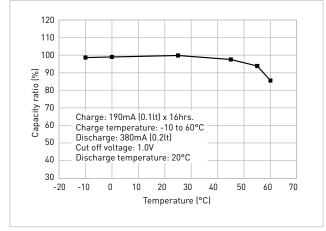
Canadiantiana		DIC 210ALL
Specifications	BK-210AH	
Diameter (mm)		17.0 +0/-0.7
Total height (mm)	••••	50.0 +0/-2.0
Approximate weight (g)	35
Nominal voltage (V)		1.2
Discharge capacity*1	Typical capacity*2 (mAh)	2,050
ischarge capacity**	Nominal capacity*3 (mAh)	1,900
Approx. internal impe state (mΩ)	20	
	Standard (mA x hrs.)	190 x 16
N.	Rapid*4 (mA x hrs.)	1,000 x 2.3
Charge		105 x 32
	Low rate (mA x hrs.)	70 x 48
	Standard	
Charge (°C)	Low rate	-10 to 60
1	Rapid	-10 to 45
Discharge (°C)		-10 to 60
	<1 year	-20 to 35
Stores (90)	<6 months	-20 to 45
Discharge (°C)	<1 month	-20 to 55
	<1 week	-20 to 65

INFRASTRUCTURE FOR STANDARD A SIZE (HR17/50)

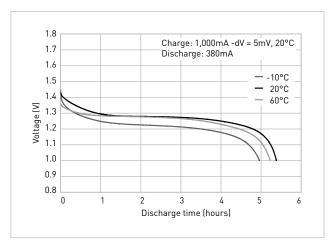
H TYPE

TYPICAL CHARGE CHARACTERISTICS





TYPICAL DISCHARGE CHARACTERISTICS




- *1 After charging at 0.1lt for 16 hours, discharging at 0.2lt.
- *2 Average capacity (mAh). For reference only.
- *3 Rated capacity (mAh).
- *4 Need specially designed control system. Please contact Panasonic for details.

BK-370AH

HHR-370AH (OLD)

DIMENSIONS (MM)



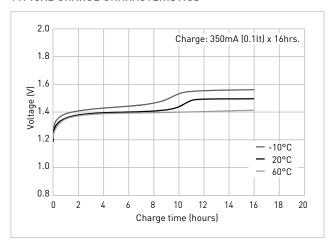
ø18.2_{-0.7}

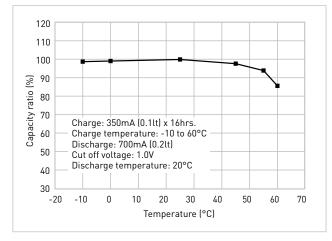
Specifications		BK-370AH
Diameter (mm)	18.2 +0/-0.7	
Total height (mm)		67.5 +0/-1.5
Approximate weight (g)	60
Nominal voltage (V)		1.2
	Typical capacity*2 (mAh)	3,700
Discharge capacity*1	Nominal capacity*3 (mAh)	3,500
Approx. internal impe state (mΩ)	20	
	Standard (mA x hrs.)	350 x 16
	Rapid*4 (mA x hrs.)	3,000 x 1.4
charge	Low rate (mA x hrs.)	185 x 32
	Low rate (ma x nrs.)	123 x 48
	Standard	-10 to 60
Charge (°C)	Low rate	-10 10 60
,	Rapid	-10 to 45
Discharge (°C)		-10 to 60
Discharge (°C) Storage (°C)	<1 year	-20 to 35
Storage (°C)	<6 months	-20 to 45
Storage (*C)	<1 month	-20 to 55
ŧ	<1 week	-20 to 65

INFRASTRUCTURE FOR STANDARD LFAT/A SIZE

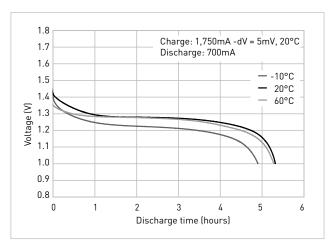
H TYPE

TYPICAL CHARGE CHARACTERISTICS





TYPICAL DISCHARGE CHARACTERISTICS



- *1 After charging at 0.1lt for 16 hours, discharging at 0.2lt.
- *2 Average capacity (mAh). For reference only.
- *3 Rated capacity (mAh).
- *4 Need specially designed control system. Please contact Panasonic for details.

HIGH RATE DISCHARGE & HIGH TEMPERATURE TYPE

PH TYPE

These state-of-the-art back-up batteries deliver excellent current discharge characteristics at high temperature (60°C). They are able to power applications such as back-up for UPS, POS systems and solar window shutter.

FEATURES

- Long 4-6 years operational life
- High rate discharge (5lt discharge@20°C) available

APPLICATIONS

- Medical equipment
- Garden tool
- Robot cleaner
- Electric vehicle

MODEL NUMBER (EXAMPLE)

BK-330APH

Infrastructure for high rate discharge Diameter: A, SC, C

Multiply this by 10 to obtain the rated capacity (some exceptions)

Nickel-Metal Hydride battery

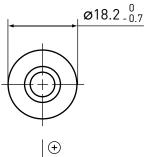
Model number	Old model number	Dia- meter	Size	Nominal voltage (V)	Nominal capacity (mAh)	Typical capacity (mAh)	Diameter (mm)	Total height (mm)	Weight (g)	IEC	Page
BK-330APH	HHR-330APH	LFat/A	LFat/A	1.2	3,200	3,300	18.2 +0/-0.7	67.5 +0/-1.5	59	-	45
BK-250SCH	HHR-250SCH	SC	SC	1.2	2,500	2,650	23.0 +0/-1.0	43.0 +0/-1.5	53	HR23/43	46



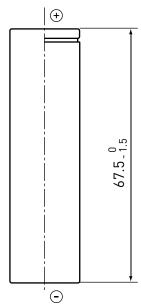
BK-330APH

HHR-330APH (OLD)

DIMENSIONS (MM)





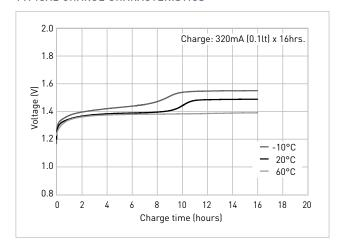


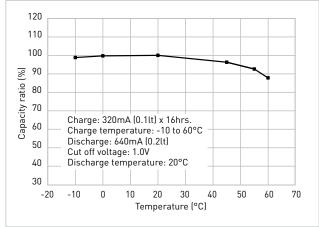
Sp	ecifications		BK-330APH
Di	ameter (mm)	18.2 +0/-0.7	
То	tal height (mm)	•	67.5 +0/-1.5
Ap	proximate weight (g)	59
No	ominal voltage (V)		1.2
ъ.		Typical capacity*2 (mAh)	3,300
וט	scharge capacity*1	Nominal capacity*3 (mAh)	3,200
	pprox. internal impe ate (mΩ)	5.5	
		Standard (mA x hrs.)	320 x 16
01		Rapid*4 (mA x hrs.)	1,650 x 2.4
Cn	narge	Low rate (mA x hrs.)	165 x 32
		Low rate (ma x nrs.)	110 x 48
		Standard	
	Charge (°C)	Low rate	-10 to 60
au		Rapid	-10 to 45
atur	Discharge (°C)		-10 to 60
Ambient temperature		<1 year	-20 to 35
ıt ter	Storage (°C)	<6 months	-20 to 45
bier	Storage (*C)	<1 month	-20 to 55
An	Am	<1 week	-20 to 65

INFRASTRUCTURE FOR HIGH RATE DISCHARGE LFAT/A SIZE

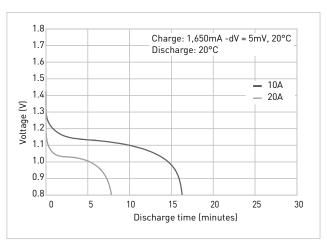
PH TYPE

TYPICAL CHARGE CHARACTERISTICS





TYPICAL DISCHARGE CHARACTERISTICS



- *1 After charging at 0.1lt for 16 hours, discharging at 0.2lt.
- *2 Average capacity (mAh). For reference only.
- *3 Rated capacity (mAh).
- *4 Need specially designed control system. Please contact Panasonic for details.

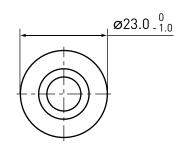
포

BK-250SCH

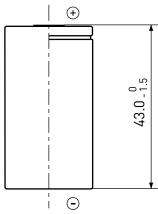
HHR-250SCH (OLD)

INFRASTRUCTURE FOR HIGH RATE DISCHARGE SC SIZE (HR23/43)

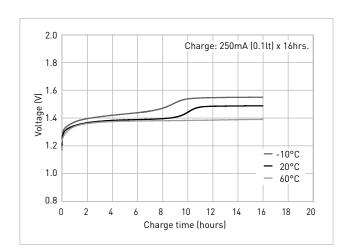
PH TYPE

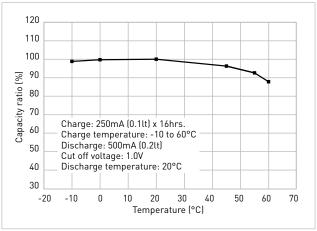


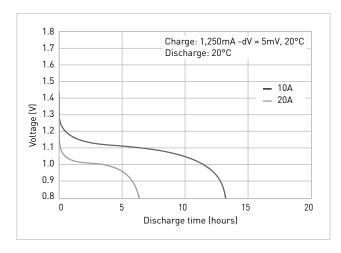




Specifications	BK-250SCH	
Diameter (mm)	23.0 +0/-1.0	
Total height (mm)		43.0 +0/-1.5
Approximate weight (g)	53
Nominal voltage (V)		1.2
Discharge capacity*1	Typical capacity*2 (mAh)	2,650
Discharge Capacity	Nominal capacity*3 (mAh)	2,500
Approx. internal impostate ($m\Omega$)	5	
-	Standard (mA x hrs.)	250 x 16
Charre	Rapid*4 (mA x hrs.)	1,250 x 2.4
Charge	Low rate (mA x hrs.)	125 x 32
	Low rate (IIIA X III 5.)	83 x 48
	Standard	· -10 to 60
Charge (°C)	Low rate	10 10 00
ø	Rapid	-10 to 45
Discharge (°C)		-10 to 60
nper	<1 year	-20 to 35
t Ctorage (SC)	<6 months	-20 to 45
Discharge (°C) Storage (°C)	<1 month	-20 to 55
A	<1 week	-20 to 65







P TYPE

HIGH RATE DISCHARGE & RAPID CHARGE TYPE

These battery types provide excellent current discharge characteristics and are designed for rapid charging. They are most suitable for power tools, robot cleaners and high power high cycle applications.

FEATURES

- Excellent large current discharge characteristics
- Rapid charge-capable

APPLICATIONS

- Medical equipment
- Power tool
- Garden tool
- Robot cleaner
- Electric vehicle, etc.

MODEL NUMBER (EXAMPLE)

BK-300SCP

High rate discharge & rapid charge type

Diameter: SC

Multiply this by 10 to obtain the rated capacity

(some exceptions)
Nickel-Metal Hydride battery

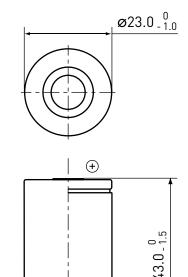
Model number	Old model number	Dia- meter	Size	Nominal voltage (V)	Nominal capacity (mAh)	Typical capacity (mAh)	Diameter (mm)	Total height (mm)	Weight (g)	IEC	Page
BK-260SCP*1	HHR-260SCP	SC	SC	1.2	2,450	2,700	23.0 +0/-1.0	43.0 +0/-1.5	55	HR23/43	48
BK-300SCP*1	HHR-300SCP	SC	SC	1.2	2,800	3,050	23.0 +0/-1.0	43.0 +0/-1.5	57	HR23/43	49



BK-260SCP

HHR-260SCP (OLD)

DIMENSIONS (MM)

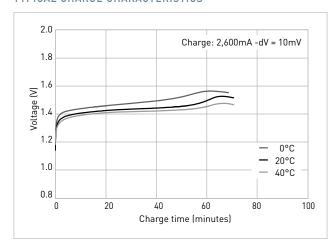


 \odot

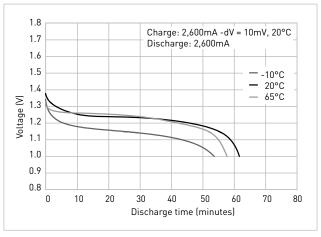
Sį	pecifications	BK-260SCP	
Di	ameter (mm)	23.0 +0/-1.0	
To	otal height (mm)		43.0 +0/-1.5
A	oproximate weight (g	1)	55
N	ominal voltage (V)		1.2
D:	scharge capacity*1	Typical capacity*2 (mAh)	2,700
וט		Nominal capacity*3 (mAh)	2,450
	oprox. internal imperate (mΩ)	4	
CI		Standard (mA x hrs.)	245 x 16
CI	narge	Rapid*4 (mA x hrs.)	2,600 x 1.2
	Charge (°C)	Standard	0 to 45
بو	Cital ge (*C)	Rapid	0 to 40
atur	Discharge (°C)	-10 to 65	
nper		<1 year	-20 to 35
Ambient temperature	Storage (°C)	<6 months	-20 to 45
	Storage (*C)	<1 month	-20 to 55
		<1 week	-20 to 65

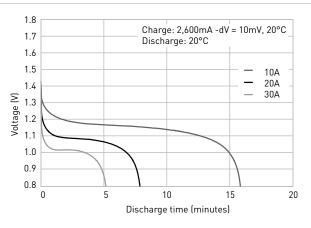
HIGH RATE DISCHARGE & RAPID CHARGE TYPE PTYPE SC SIZE (HR23/43)

TYPICAL CHARGE CHARACTERISTICS



TYPICAL DISCHARGE CHARACTERISTICS

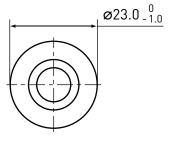




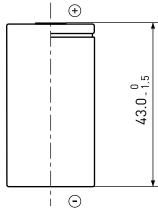
- *1 After charging at 0.1lt for 16 hours, discharging at 0.2lt.
- *2 Average capacity (mAh). For reference only.
- *3 Rated capacity (mAh).
- *4 Need specially designed control system. Please contact Panasonic for details.

HIGH RATE DISCHARGE & RAPID CHARGE TYPE PTYPE SC SIZE (HR23/43)

DIMENSIONS (MM)

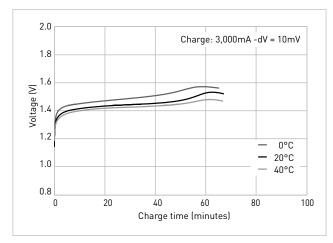




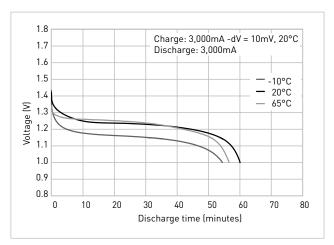


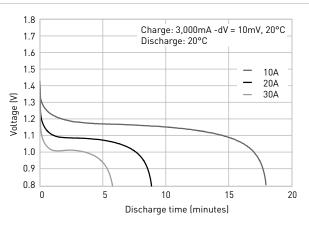
Specifications	Specifications			
Diameter (mm)	23.0 +0/-1.0			
Total height (mm)	Total height (mm)			
Approximate weight (g)	57		
Nominal voltage (V)	1.2			
Discharge capacity*1	Typical capacity*2 (mAh)	3,050		
Discharge capacity.	Nominal capacity*3 (mAh)	2,800		
Approx. internal impedance at 1,000Hz at charged state (m Ω)		4		
Channa	Standard (mA x hrs.)	280 x 16		
Charge	Rapid*4 (mA x hrs.)	3,000 x 1.2		
Charge (9C)	Standard	0 to 45		
Charge (°C)	Rapid	0 to 40		
Discharge (°C)	Discharge (°C)			
nper	<1 year	-20 to 35		
Discharge (°C) Storage (°C)	<6 months	-20 to 45		
e Storage (*C)	<1 month	-20 to 55		
Ап	<1 week	-20 to 65		

TYPICAL CHARGE CHARACTERISTICS



TYPICAL DISCHARGE CHARACTERISTICS





- *1 After charging at 0.1lt for 16 hours, discharging at 0.2lt.
- $\ensuremath{^{*2}}$ Average capacity (mAh). For reference only.
- *3 Rated capacity (mAh).
- *4 Need specially designed control system. Please contact Panasonic for details.

INFRASTRUCTURE FOR LONG LIFE TYPE

U TYPE

These very tough Ni-MH batteries offer a very long service life when using intermittent charging at high ambient temperature conditions. Moreover, these batteries are ideal as a replacement for standard Ni-Cd batteries. They are recommended for use in applications such as emergency lighting, servers, elevators, automated teller machines (ATM), solar powered devices and as a back-up for base stations.

FEATURES

- Expected lifetime is about 8 to 10 years
- Superior charge efficiency under high temperature conditions
- Available in various sizes
- Very long service life when using intermittent charging at high ambient temperature conditions
- Excellent low self discharge characteristics

APPLICATIONS

- Solar powered application
- Server
- UPS system
- Elevator
- Emergency light, etc.

MODEL NUMBER (EXAMPLE)

BK-1100FHU

Infrastructure for long life
High temperature & long life type
Diameter: AAA, AA, A, F
Multiply this by 10 to obtain the rated capacity
(some exceptions)
Nickel-Metal-Hydride battery

Model number	Old model number	Dia- meter	Size	Nominal voltage (V)	Nominal capacity (mAh)	Typical capacity (mAh)	Diameter (mm)	Total height (mm)	Weight (g)	IEC	Page
BK-60AAAHU	-	AAA	AAA	1.2	500	550	10.5 +0/-0.7	44.5 +0/-1.5	12	HR11/45	51
BK-120AAHU	-	AA	AA	1.2	1,200	1,280	14.5 +0/-0.7	50.5 +0/-1.5	24	HR15/51	52
BK-220SCHU	-	SC	SC	1.2	2,200	2,300	23.0 +0/-1.0	43.0 +0/-1.5	52	HR23/43	53
BK-310CHU	-	С	С	1.2	3,100	3,300	25.8 +0/-1.0	50.0 +0/-2.0	78	HR26/50	54
BK-1100FHU	-	F	F	1.2	11,000	12,000	33.0 +0/-1.0	91.0 +0/-2.5	245	HR33/91	55

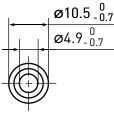


BK-60AAAHU

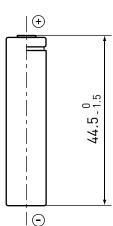
INFRASTRUCTURE FOR LONG LIFE AAA SIZE (HR11/45)

U TYPE

DIMENSIONS (MM)

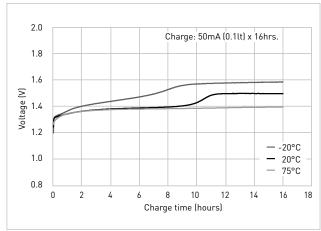


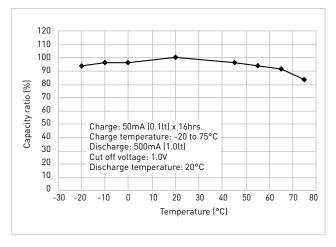




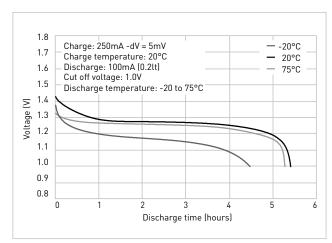
Specifications	BK-60AAAHU	
Diameter (mm)	10.5 +0/-0.7	
Total height (mm)		44.5 +0/-1.0
Approximate weight (g]]	12
Nominal voltage (V)		1.2
Discharge capacity*1	Typical capacity*2 (mAh)	550
Discharge capacity**	Nominal capacity*3 (mAh)	500
Approx. internal impestate (m Ω)	dance at 1,000Hz at charged	35
	Standard (mA x hrs.)	50 x 16
01	Rapid*4 (mA x hrs.)	250 x 2.4
Charge	Low rate (mA x hrs.)	25 x 32
	Low rate (ma x nrs.)	17 x 48
	Low rate	10. 55
Charge (°C)	Standard	-10 to 75
d)	Rapid	-10 to 60
Discharge (°C)		-20 to 75
Ambient temperature Discharge (°C) Storage (°C)	<1 year	-20 to 35
t ct (00)	<6 months	-20 to 45
Storage (°C)	<1 month	-20 to 55
Аш	<1 week	-20 to 65

TYPICAL CHARGE CHARACTERISTICS





TYPICAL DISCHARGE CHARACTERISTICS



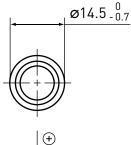
- $^{\ast 1}$ After charging at 0.1lt for 16 hours, discharging at 0.2lt.
- *2 Average capacity (mAh). For reference only.
- *3 Rated capacity (mAh).
- *4 Need specially designed control system. Please contact Panasonic for details.

BK-120AAHU

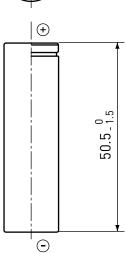
INFRASTRUCTURE FOR LONG LIFE AA SIZE (HR15/51)

U TYPE

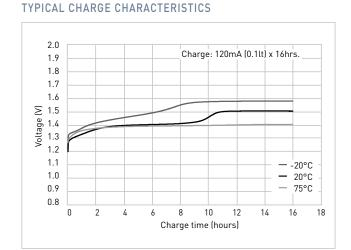
DIMENSIONS (MM)

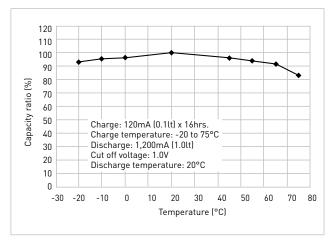




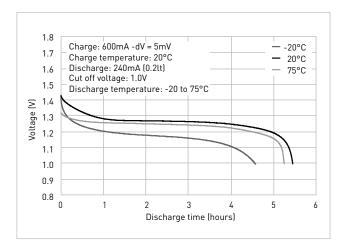


		I
Specifications		BK-120AAHU
Diameter (mm)		14.5 +0/-0.7
Total height (mm)		50.5 +0/-1.5
Approximate weight	(g)	24
Nominal voltage (V)		1.2
D: 1 : +1	Typical capacity*2 (mAh)	1,280
Discharge capacity*1	Nominal capacity*3 (mAh)	1,200
Approx. internal impostate (mΩ)	17	
	Standard (mA x hrs.)	120 x 16
	Rapid*4 (mA x hrs.)	600 x 2.4
Charge		60 x 32
	Low rate (mA x hrs.)	40 x 48
Charge (°C)	Low rate	-20 to 75
	Rapid	-20 to 60
인 Discharge (°C)		-20 to 75
Ambi ent temperature Discharge (°C) Storage (°C)	<1 year	-20 to 35
	<6 months	-20 to 45
	<1 month	-20 to 55
	<1 week	-20 to 65





TYPICAL DISCHARGE CHARACTERISTICS



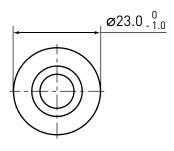
- $^{\ast 1}$ After charging at 0.1lt for 16 hours, discharging at 0.2lt.
- *2 Average capacity (mAh). For reference only.
- *3 Rated capacity (mAh).
- *4 Need specially designed control system. Please contact Panasonic for details.

BK-220SCHU

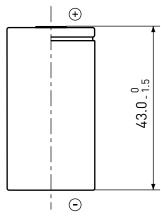
INFRASTRUCTURE FOR LONG LIFE SC SIZE (HR23/43)

U TYPE

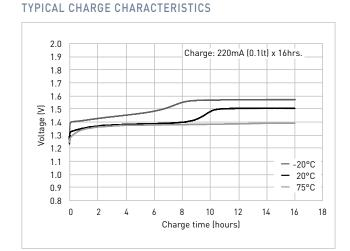
DIMENSIONS (MM)

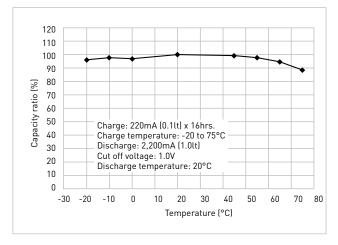




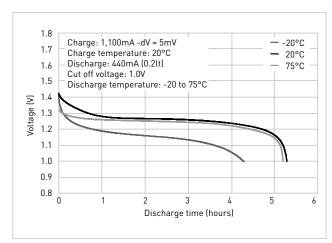


Cuacifications		BK-220SCHU
Specifications Diameter (mm)		23.0 +0/-1.0
	•	
Total height (mm	············	43.0 +0/-1.5
Approximate wei	ght (g)	52
Nominal voltage	(V)	1.2
Discharge capaci	Typical capacity*2 (mAh)	2,300
Discharge capac	Nominal capacity*3 (mAh)	2,200
Approx. internal state (m Ω)	impedance at 1,000Hz at charged	5
	Standard (mA x hrs.)	220 x 16
	Rapid*4 (mA x hrs.)	1,100 x 2.4
Charge		110 x 32
	Low rate (mA x hrs.)	73 x 48
	Low rate	
Charge (°C)	Standard	-20 to 75
υ	Rapid	-20 to 60
Discharge (°	C)	-20 to 75
Discharge (°C) Storage (°C)	<1 year	-20 to 35
	<6 months	-20 to 45
Storage (°C)	<1 month	-20 to 55
	<1 week	-20 to 65





TYPICAL DISCHARGE CHARACTERISTICS



- $^{\ast 1}$ After charging at 0.1lt for 16 hours, discharging at 0.2lt.
- *2 Average capacity (mAh). For reference only.
- *3 Rated capacity (mAh).
- *4 Need specially designed control system. Please contact Panasonic for details.

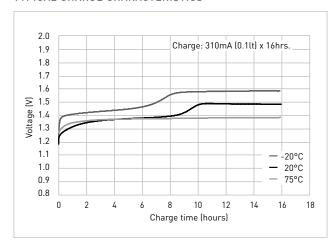
DIMENSIONS (MM) Panasonic Panasonic National Medical Hydride National States of the Control of the Control

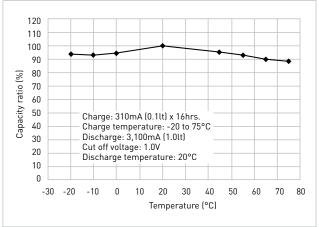
S	pecifications		BK-310CHU	
Di	iameter (mm)	25.8 +0/-1.0		
To	otal height (mm)		50.0 +0/-2.0	
A	pproximate weight (g	j)	78	
N	ominal voltage (V)		1.2	
D:		Typical capacity*2 (mAh)	3,300	
וט	ischarge capacity*1	Nominal capacity*3 (mAh)	3,100	
	pprox. internal impe ate (mΩ)	dance at 1,000Hz at charged	5	
		Standard (mA x hrs.)	310 x 16	
CI	Charge	Rapid*4 (mA x hrs.)	1,550 x 2.4	
CI		Low rate (mA x hrs.)	155 x 32	
		Low rate (IIIA X III 5.)	103 x 48	
		Low rate	-20 to 75	
	Charge (°C)	Standard	-20 (0 / 5	
a		Rapid	-20 to 60	
atur	Discharge (°C)		-20 to 75	
nper		<1 year	-20 to 35	
Ambient temperature	Storage (°C)	<6 months	-20 to 45	
nbier	Jiorage (C)	<1 month	-20 to 55	
An		<1 week	-20 to 65	

INFRASTRUCTURE FOR LONG LIFE C SIZE (HR26/50)

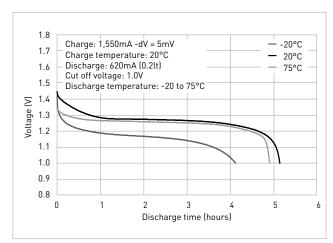
U TYPE

TYPICAL CHARGE CHARACTERISTICS





TYPICAL DISCHARGE CHARACTERISTICS



- $^{\ast 1}$ After charging at 0.1lt for 16 hours, discharging at 0.2lt.
- *2 Average capacity (mAh). For reference only.
- *3 Rated capacity (mAh).
- *4 Need specially designed control system. Please contact Panasonic for details.

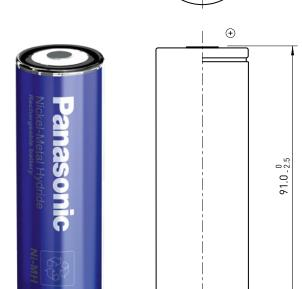
BK-1100FHU

DIMENSIONS (MM)

 $\emptyset 33.0_{-1.0}^{-0}$

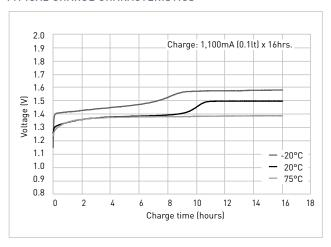
INFRASTRUCTURE FOR LONG LIFE F SIZE

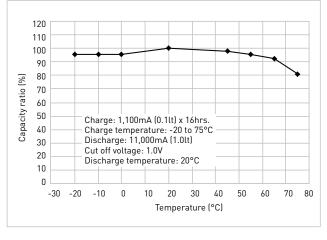
U TYPE



Θ

TYPICAL CHARGE CHARACTERISTICS

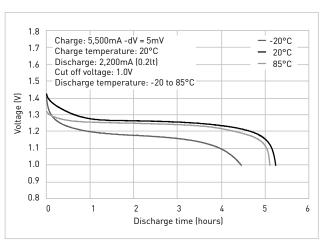




Specifications	Specifications			
Diameter (mm)		33.0 +0/-1.0		
Total height (mm)	Total height (mm)			
Approximate weight (g	250			
Nominal voltage (V)	1.2			
Discharge capacity*1	Typical capacity*2 (mAh)	12,000		
Discharge capacity **	Nominal capacity*3 (mAh)	11,000		
Approx. internal imperstate ($m\Omega$)	5			

510	ate (11122)		
		Standard (mA x hrs.)	1,100 x 16
Charge		Rapid*4 (mA x hrs.)	1,100 x 16 5,500 x 2.4 550 x 32 367 x 48 -20 to 75 -20 to 85 -20 to 35 -20 to 45
CI	nai ye	Low rate (mA x hrs.)	550 x 32
		LOW rate (IIIA X III 5.)	367 x 48
		Low rate	20 to 75
	Charge (°C)	Standard	-20 (0 73
e .		Rapid	-20 to 65
ature	Discharge (°C)*5		-20 to 85
nper		<1 year	-20 to 35
t ten	Storage (°C)	<6 months	-20 to 45
nbier		<1 month	-20 to 55
An		<1 week	-20 to 65

TYPICAL DISCHARGE CHARACTERISTICS



- $^{\ast 1}$ After charging at 0.1lt for 16 hours, discharging at 0.2lt.
- *2 Average capacity (mAh). For reference only.
- *3 Rated capacity (mAh).
- *4 Need specially designed control system. Please contact Panasonic for details.

W TYPE

AUTOMOTIVE BACKUP TYPE

This new Panasonic Ni-MH battery series is particulary designed for e-call systems. The long life reliability and the high discharge capability make these batteries ideal for these demanding applications. On the top our new batteries are eco-friendly designed and non-flammable.

FEATURES

- Excellent low temperature discharge performance
- Provides high safety battery pack
- Complies with automotive standard production (IATF, VDA6.3)

APPLICATIONS

- E-call
- ADAS back-up
- Low temperature data logger

MODEL NUMBER (EXAMPLE)

BK-60AAAWS

Automotive backup type

Diameter: AAA, AA

Multiply this by 10 to obtain the rated capacity

(some exceptions)

Nickel-Metal Hydride battery

Model number	Old model number	Dia- meter	Size	Nominal voltage (V)	Nominal capacity (mAh)	Typical capacity (mAh)	Diameter (mm)	Total height (mm)	Weight (g)	IEC	Page
BK-60AAAWS	-	AAA	AAA	1.2	500	550	10.5 +0/-0.7	44.5 +0/-1.5	11	HR11/45	57
BK-120AAWS	-	AA	AA	1.2	1,100	1,180	14.5 +0/-0.7	50.5 +0/-1.5	24	HR15/51	58





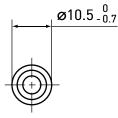
NEW

BK-60AAAWS

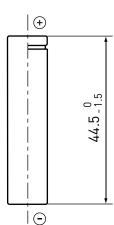
WIDE TEMPERATURE TYPE AAA SIZE (HR11/45)

W TYPE

DIMENSIONS (MM)

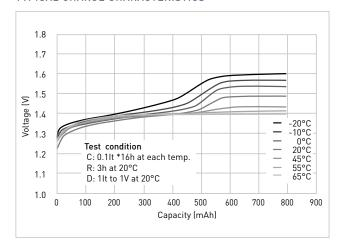


Panasonic Allahaman Milakat Magallang Milakat Ma

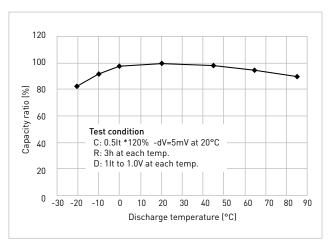


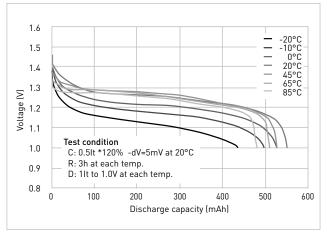
Sp	ecifications		BK-60AAAWS
Di	ameter (mm)	10.5 +0/-0.7	
То	tal height (mm)		44.5 +0/-1.5
Ar	proximate weight (g	ıl	11
No	ominal voltage (V)		1.2
D:	scharge capacity*1	Typical capacity*2 (mAh)	550
וט	scharge capacity**	Nominal capacity*3 (mAh)	500
	prox. internal impe 1,000Hz at charged	25	
01		Standard (mA x hrs.)	50 x 16
Cr	narge	Rapid*3 (mA x hrs.)	250 x 2.4
	Charge (°C)	Standard	-20 to 60
	Charge (*C)	Rapid	-20 to 45
a	Discharge (°C)	Recommended	-20 to 60
atur	Discharge (*C)	Possible*4	-30 to 85
Ambient temperature		<1 year	-40 to 35
ıt ter	t ten	<6 months	-40 to 45
bien	Storage (°C)	<1 month	-40 to 55
An	Ę	<1 week	-40 to 85

TYPICAL CHARGE CHARACTERISTICS



TYPICAL DISCHARGE CHARACTERISTICS



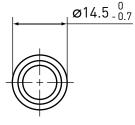


- *1 After charging at 0.1lt for 16 hours, discharging at 0.2lt.
- *2 Average capacity (mAh). For reference only.
- *3 Need specially designed control system. Please contact Panasonic for details.
- *3 It depoends on usage conditions. Please contact Panasonic.


AA SIZE (HR15/51)

W TYPE

DIMENSIONS (MM)

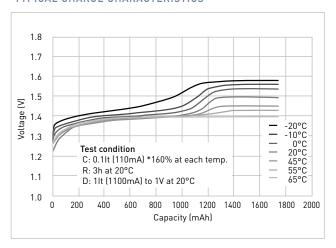




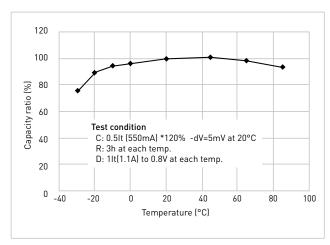


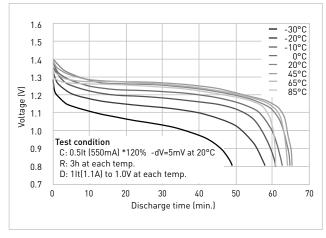
•			DI/ 1004 AVA/C
	ecifications	BK-120AAWS	
Di	ameter (mm)	14.5 +0/-0.7	
То	tal height (mm)		50.5 +0/-1.5
A	proximate weight (g	1)	24
No	ominal voltage (V)		1.2
D:		Typical capcity*2 (mAh)	1,180
וט	scharge capacity*1	Nominal capacity (min.)	1,100
	pprox. internal impe 1,000Hz at charged	20	
Charge		Standard (mA x hrs.)	110 x 16
		Rapid*3 (mA x hrs.)	550 x 2.4
	01 (00)	Standard	-20 to 60
	Charge (°C)	Rapid	-20 to 45
d)	D: 1 (00)	Recommended	-30 to 60
ature	Discharge (°C)	Possible*4	-40 to 85
Ambient temperature		<1 year	-40 to 35
t ten	t ten	<6 months	-40 to 45
bien	Storage (°C)	<1 month	-40 to 55
Am	T	<1 week	-40 to 85

TYPICAL CHARGE CHARACTERISTICS



TYPICAL DISCHARGE CHARACTERISTICS





- $^{*1}\,$ After charging at 0.1lt for 16 hours, discharging at 0.2lt.
- *2 Average capacity (mAh). For reference only.
- *3 Need specially designed control system. Please contact Panasonic for details.
- *3 It depoends on usage conditions. Please contact Panasonic.

STRUCTURAL-RELATED ITEMS

Active material

The electro-chemical materials of the electrodes. In rechargeable Ni-MH battery, Nickel-hydroxide is the active material of the positive electrode and hydrogen absorbing alloy is the active material of the negative electrode.

Cell

Each of the individual batteries which comprise a rechargeable battery.

Electrolyte

The medium through which ions are conducted during the electro-chemical reaction inside a rechargeable battery. In rechargeable Ni-MH battery, a potassium hydroxide water solution is generally used as the electrolyte.

Hydrogen absorbing alloy

Alloy which can absorb/release hydrogen reversibly. AB_5 or AB_2 type alloy is used for batteries. (MmNi $_5$) AB_5 type is employed in Panasonic's products.

Negative electrode

The electrode that has a lower electrical potential than the positive electrode to which electrical current flows from the external circuit during the discharge of a storage battery.

Nickel Oxyhydroxide

Expressed in chemical notation as NiOOH, this indicates that the positive electrode material of the Ni-MH battery is in a charged state. When in the discharged state, the positive electrode material becomes Nickel hydroxide, or Ni(OH)₂.

Pasted type electrode plate

An electrode plate made by applying the active material (hydrogen absorbing compound) in a paste form onto a Nickel-plated steel porous plate. Used as the negative electrode.

Positive electrode

The positive electrode that has a higher electrical potential than the negative electrode from which electrical current flows to the external circuit during the discharge of a rechargeable battery.

Safety vent

Functions to release the gas when the internal pressure exceeds a predetermined level. In addition to preventing the absorption of external air into the rechargeable battery, this vent also prevents the rupture of the rechargeable battery that would result from the increase in the internal pressure caused by the generation of gas during charge or at other times.

Separator

A porous or micro-porous thin plate, cloth, bar or frame which is inserted as a spacer between the positive and negative electrode plates for the purpose of preventing short-circuits. The separator must be non-oxidizing, resistant to chemicals, and be an electrical insulator, and it must not obstruct in any way the ionic conduction or diffusion of the electrolyte. The separator also functions to retain the electrolyte.

ELECTRICAL-RELATED ITEMS

Capacity

The electrical capacity of a rechargeable battery. Normally used to mean the capacity as measured in ampere-hours. Indicated in units of Ah (ampere-hours) or C (coulombs).

Charge efficiency

A general term meaning either ampere-hour efficiency or watt-hour efficiency. More commonly used to mean ampere-hour efficiency.

Charge level

The amount of electricity used for charge. For constant current charge, it is the product of multiplying the current value by the charge time. Measured in units of amperehours (Ah).

C (Coulomb)

Used to express the amount of the charge or discharge current. Expressed by attaching the current units to a numerical multiple that represents the rated capacity of the battery. The charge and discharge current are generally expressed using a C multiple. For example, for a battery having a rated capacity of 1,500mAh:

0.1ltmA = 0.1 x 1,500 = 150mA 0.2ltmA = 0.2 x 1,500 = 300mA

Cut-off discharge voltage

The voltage that indicates the limit at which discharge is completed. In practical use, this voltage is the limit to which the battery can be used.

Electrolyte leakage

The penetration of the electrolyte to the outside of the battery.

Energy density

The amount of energy that can be obtained per unit weight or per unit volume of a rechargeable battery. Unit: wh/kg, wh/l.

Excessive discharge

The discharge of a rechargeable battery to lower than the specified cut-off discharge voltage may cause negative impact.

High rate discharge

Discharge at a relatively large current with respect to the battery capacity. Also called high efficiency discharge and high-current discharge.

Nominal voltage

The voltage used to indicate the battery voltage. Generally a value slightly lower than the electromotive force is used. For example, the nominal voltage of rechargeable Ni-MH batteries is 1.2V per cell.

Open circuit voltage

The voltage of a battery when that battery is electrically cut-off from the external circuit.

Overcharge current

Charge after the fully charged state has been reached. In a rechargeable battery that requires water replenishment, the electrolysis of the water causes a sharp decrease in the amount of electrolyte. Generally, the overcharge of a rechargeable battery will shorten the battery's cycle life.

Rapid charge

Charge quickly using a large current.

Rated capacity

The standard value for the amount of electricity which can be obtained from the battery in a fully charged state at the specified temperature, discharge current, and cut-off discharge voltage. Measured in units of ampere-hours (Ah). Note that CN is used as a symbol to express the rated capacity at a rate of N hours.

Reverse charge

Charge with the polarities reversed. If the polarities are reversed, all of the electrical energy will be used to generate gas.

Self-discharge

A decrease in the capacity of a rechargeable battery without any discharge of current to the external circuit.

OTHER TERMS

Alkaline storage battery

A storage battery that uses an Alkaline water solution as its electrolyte. Generally refers to Ni-MH batteries.

Cycle use

A method of use in which charge and discharge are repeated over and over again.

IEC standards

The standards established by the International Electrotechnical Commission (IEC).

Our Panasonic batteries are in compliance with the following standards: IEC61951-2, IEC45014, IEC62133

Please contact Panasonic in order to get more details.

FIND THE RIGHT CONTACT



YouTube Channel

Please find a comprehensive selection of Panasonic battery videos at our YouTube Channel.

https://www.youtube.com/user/panasoniceubatteries



E-mail and website for all European countries

battery-solutions@eu.panasonic.com http://industry.panasonic.eu

Notice to Readers

It is the responsibility of each user to ensure that every battery application is adequately designed safe and compatible with all conditions encountered during use, and in conformance with existing standards and requirements. This literature contains information concerning cells and batteries manufactured by Panasonic Corporation. This information is descriptive only and is not intended to make or imply any representation, guarantee or warranty with respect to any cells and batteries. Cell and battery designs are subject to modification without notice.

Panasonic®

Panasonic is a registered trademark of Panasonic Corporation. Printed in Germany 2021 © Panasonic Corporation

For more details please contact:

United Kingdom/Ireland

Panasonic Industry Europe GmbH

Maxis 2, Western Road Bracknell Berkshire RG12 1RT, England

Phone: +44 1344 853260

Italy

Panasonic Industry Italy (PIIT)

Viale dell' Innovazione 3 20126 Milano, Italy Phone: +39 02 6788-1

Spain/Portugal

Panasonic Industry Europe GmbH

Sucursal en España Parque Empresarial @ Sant Cugat, Via Augusta 15-25 Edificio B2 Planta 4 Oficina 17 08174 Sant Cugat del Valles Barcelona, Spain

Phone: +34 93 5043010

France

Panasonic Industry Europe GmbH

10, rue des petits ruisseaux 91370 Verrières-le-Buisson, France

Phone: +33 1 60135762

Germany (all other European countries)

Panasonic Industry Europe GmbH Winsbergring 15

22525 Hamburg, Germany

Phone: +4940 8549-6373